

Recreational Vehicles Catalog

Space and Weight Saving Solutions from Webasto





Table of Contents

Welcome to Webasto RV – What's new?				
We Are Here to Develop Your Business				
A Complete New Set of Catalogs to Support Your Sales	9			
Heating Products	12			
Diesel Heating Solutions	14			
Main Accessories for Heating Systems	44			
Hybrid and Gas only Solutions	72			
Cooling Products	78			
A/C Systems	80			
Refrigeration	86			
Comfort Products	108			
Diesel Cooker	110			

Note: Not all products are available in each country.



Dear Customers and Partners!

Develop intelligent products around the Webasto advanced core technologies and integrate them into complete and innovative comfort solutions for every recreational vehicle: this is the vision we have been aiming at for years and whichis still the base of our product roadmaps today.

Since the RV market is going more and more towards more compact vehicles and the coming stricter EU regulations will limit further the payload, Webasto solutions are getting even more attractive as they can contribute quite significantly to the reduction of weight and to safe space in the inner cabin.

Looking back, we are proud to have been the first supplier to introduce diesel technology into the RV market more than 15 years ago, and to have provided OEMs with the opportunity to build totally gas free vehicles. Since then, we have continuously improved our products to increase the level of on-board comfort and autonomy. Our gas-free solutions or hybrid solutions (cabin air heating with diesel + water heating on gas)

both bring outstanding savings when it comes to weight (less gas on board) and inner space (smaller gas tanks, underfloor mounting of our products).

More recently, we highlighted the benefits of new, ultra silent and high performance refrigeration compressor technology for our customers. As a result, for example, happy caravan owners enjoy large innovative drawer fridges and the pleasure of having ice or cold drinks even in extremely hot climate conditions. This year, we are introducing new products with unique, interesting characteristics for the RV industry.

With the new 115L Freeline Elegance and the Isotherm Intelligent Temperature Control Device, Webasto brings two low e-consumer products which improve noticeably the electrical efficiency and the autonomy of compressor refrigeration. Having the space constraints of compact vehicles in mind, Webasto also introduces some special shaped products like the BI16 to provide high performance refrigeration to small vans.

Our continuous in the development of new technologies drive us, bringing new ideas and keeping all of our customers satisfied.

Air-conditioning is one of the core competences at Webasto. With the BlueCool Drive 40, we have introduced a powerful air-conditioning product which provides also cold air to the rear passengers while driving.

As of this year we are offering a range of robust, powerful but still leightweight rooftop air conditioners which provide perfect climate even in the hottest outside temperatures.

Innovation should translate into beneficial features and great ease of use, not only of our products but also of all peripheral sales and application tools which make your life easier in installing and maintaining our products. Please register on our dealer portals and gain exclusive access to our extensive training programmes (online or on site) with the ultimate goal to be part of our network and to help you develop new sales potentials.

RV is our passion. Just as it is yours. We hope that this catalog assists you with your season and if you do have any suggestions or feedback, please do not hesitate to let us know.

We look forward to enjoying a new motorhome and caravan season with you.

Enjoy more comfort. Enjoy more independence. Enjoy more Webasto.

Your Webasto RV Team

Welcome to Webasto RV

Whats New?

This catalog provides you with detailed information on our core products as well as our added-value accessories for the RV market. You can then build safe applications and deliver fast and professional assistance to your customers. Here you can find an extract of our latest product innovations:

Thermo Top Evo RV Classic



- New generation Thermo Top Evo
- Now available with 1.8 kW minimal heating power

Cool Top Trail



- Powerful units with high cooling and heating capacity
- Robust, lightweight and low noise
- Wide operating range from -5 to 50 °C

Heat Air



- Extremely lightweight
- Gas Only or Gas & Electric solution available
- Underfloor installation opens up more space in the interior

Expanse



- Water heater with LIN control
- More space onboard (underfloor installation possible)
- Gas and electric power options
- Fast heat up and reheat



We Are Here to Develop Your Business



Dealer portal:

http://dealers.webasto.com

- Easy access to complete Webasto documentation
- Powerful search and download tools
- Login-protected access to complete technical data and applications
- Periodical product information to keep you updated on evolving product developments



Website:

webasto-outdoors.com

- Quick and appealing product guide
- International dealer locator
- Multi-lingual access



Product Catalog Air-Conditioning Solutions To Roads light they invited, here, Off inglower or light an informa-

RV training programs and technical guidelines

- Powerful product training, also web-based training
- Regular updates on new features
- Various modules adapted to audience
- Important guidelines for safe application engineering
- Specialized trainings can be organized on demand

Marketing documentation and materials

- Product brochures, flyers, banners
- Dealer packages
- Point of Sale material

A Complete New Set of Catalogs to Support Your Sales



RV product catalog

- Main products
- Scopes of delivery
- Application concepts
- Specific accessories

Product catalog for heating solutions, incl. accessories

 For Cars, Trucks, Light-duty and Special Vehicles, Rail, Recreational Vehicles

Whale heating and water system products

- For motorhomes and caravans
- All products and accessories distributed by Webasto in Continental Europe

give you direct access

to the product range.



All accessories can be found in the separate heating catalog.

Enjoy Comfort, Enjoy Independence

In All Seasons and Under All Weather Conditions

Since the very start of our activities in the recreational vehicle industry, we have always focused on innovation as a main business development driver. Our vision is that we ensure greater comfort and freedom with our products for motor-homes and caravans.

For enjoying greater independence, all our heating systems are based on diesel. Diesel is available no matter where you go and is taken directly from the vehicles tank.



Long Tradition Since its foundation Webasto has been a family-run company where high-performing quality products are our main purpose.



That is Feel the Drive.

This ensures unlimited freedom!

Our comfort solutions additionally enhance well-being

With Webasto you can enjoy unforgettable moments

in your motorhome and caravan. That is what we mean

cooled drinks or food from a fridge or travel box.

by "Enjoy comfort, enjoy independence."

atmosphere in your motorhome or caravan by providing

Innovative Technology High investments in R&D and the continuous development of new technologies allow us to keep all our customers satisfied.



Automotive Quality from the start

Webasto stands for more than 110 years of experience and innovation in sunroofs, convertibles as well as heating, cooling and ventilation systems.



Award Winning Products

We are very grateful for the confidence our customers place in our products by voting our heating solutions as one of the best brands in the market.

2009

Automatic

Adjustment

Altitude



Webasto offers heaters from other markets on the RVmarket

2000

Webasto goes international in the camping market.



diesel-fueled cooking

Webasto offers a

2004

2007

Webasto offers the first gas-free solution on the RV market.

2010

Webasto offers Isotherm compressor fridges to the motorhome market

1990

10

Webasto offers RV dedicated applications on the the RV market

2002

Webasto is the first to offer underfloor heating applications.

2006

Webasto develops heaters especially for the RV market



A Logical Vision:

Rely on the Energy Source You Already Have on Board

Webasto has always prioritized the fuel of the vehicle as the most logical, readily available, main energy source. This strategy is complementary to Gas – it has been

working properly for decades now. And it makes full sense, especially for big energy consuming functions like cabin heating.

More space inside

■ All Webasto heaters can be mounted outside the vehicle. This significantly increases the total storage space inside the motorhome.

Less weight

■ In winter in average 90% of the Gas gas carried with the RV is needed for heating. With Webasto products you can downsize your Gas stock to one single 5 kg bottle and gain up to 35 kg for additional load inside the vehicle.

Perfect climate on board

■ Thanks to the stepless power regulation (unique feature on the market). Webasto heaters manage to maintain a stable cabin temperature with a hysteresis lower than 0.40°C. This creates greater passenger comfort.

Increased fuel autonomy

- Diesel fuel is standardized worldwide and almost everywhere available even in the most remote places
- Precise monitoring of fuel supplies via fuel-gauge possible
- No extensive procurement of Gas gas bottles in foreign countries necessary
- No adapter for foreign Gas gas bottle connectors necessary
- Heating whilst driving in any country without the need of purchasing additional security valves. Thus, enjoying a warm cabin from the very first minute on

2014

Market launch of BlueCool Drive 40 climate kit. New generation of Air Top Evo 40/55.



2018

Webasto presents first electrical



2019 Webasto presents the new Heat Air



2021 Webasto presents the new generation of ThermoTop Evo RV Classic



2012

Webasto provides the complete one-stop-shop hybrid solution. Market launch of the Dual Top ST. Webasto offers compressor refrigerators for the caravan market.

2016

Webasto introduces the Freeline 115 fridge, specially designed for use in RV vans. The Thermo Top EVO is launched in the RV market



2018 Market launch of first RV roof top AC unit Cool Top Trail



Webasto presents the new Freeline Slim 140





Heating Products

Introduction to Autonomous Camping				
Which Heater for Which Application?	16			
RV-Specific Heater Scope of Delivery	17			
Integrated Heaters	18			
Application Concept	20			
Advantages	21			
Dual Top ST	22			
Air Heaters	24			
Application Concept	26			
Advantages	27			
Air Top 2000 STC	28			
Air Top Evo 40	30			
Air Top Evo 55	32			
Water Heaters	34			
Application Concept	36			
Advantages	37			
Thermo Top Evo	38			
eThermo Top Evo	40			
Thermo Pro 90	42			



Introduction to Autonomous Camping

Innovative Technology for More Freedom – Heating With Diesel

Besides the fact that you can gain more space inside the vehicle or increase your payload when heating with diesel, it provides you with more freedom and autonomy. Exactly what you need when you are on holiday and want to relax rather than wonder where to get new gas. Diesel heating is not that new anymore to the motorhome market as Webasto has been providing sophisticated solutions for years. Heating with the fuel provided by the vehicle fuel tank is the smartest way to make use of the existing fuel on board.

This enables to reduce the overall gas consumption e.g. in winter by by almoust 90 %. You can get diesel fuel anywhere whereas finding proper Gas gas supplies might end up in some annoying hassle also due to the different gas bottles and adaptors used throughout Europe.

By heating with diesel you can benefit from:

- 24/7 availability at different fuel stations throughout the world
- Carrying less Gas gas bottles leads to an increase of payload
- Less hassle to find supplies in foreign countries
- Reduced physical handling of heavy Gas gas bottles
 (2 x 11 kg gas bottles can weigh up to 54 kg)
- Heating whilst driving without any further expenses
- Thus, enjoying a warm cabin from the very first minute of your stay

Webasto – market leader when it comes to diesel heating

Every year, Webasto produces more than 1 million fuel operated heaters for all kinds of markets: car, truck, light-duty vehicle, off-highway, special vehicle, rail, bus, defense, recreational vehicle and marine. Quality, reliability and performance have always been our top priorities.

We test our systems regularly in our own climatic test chambers against the highest quality standards, exposing them to varied and extreme temperatures and weather conditions. This enables us to adapt them perfectly to your motorhome needs.

Which Heater for Which Application?

Dual Top ST Integrated heaters



- Supply of warm air and hot water
- Designed to be installed outside the vehicle
- Precise and stepless cabin temperature control
- Very fast heat-up phase
- Low noise operation

Air Top Air heaters



- Supply of warm air to the cabin
- Short heating-up times thanks to effective output
- Available as a complete installation kit for quick and simple retrofitting
- Perfect heat output even at high altitudes (Automatic Altitude Adjustment)
- Low noise operation
- Very compact dimensions
- Can be installed outside the vehicle

Thermo Top Water heaters



- Heats the driver's cab and pre-heats the engine
- Can also be connected to the existing water heater system
- Supply of heat via the air outlets in the dash-board
- Space-saving installation in the engine compartement

RV-Specific Demands Require RV-Specific Heater Scopes of Delivery

Why should I choose an RV-specific scope of delivery?

Having absolutely satisfied customers in the long term is the objective of our RV scopes of delivery. Therefore we have significant differences between the heaters and applications in the RV market compared to other markets. These differences are illustrated below:

1 Easier to handle RV scopes of delivery

- Plug & Play system: Ready to install
- One order number for a complete kit
- Reduction of purchasing and logistics efforts
- New packaging logic of kits for faster and easier installation

2 Very low noise applications

Noise reduction accessories that sum up to a no noise kit like:

- Specific RV fuel pumps: Operate at a very low noise level
- Exhaust, combustion and heating air silencers reduce significantly noise emissions, ensuring peaceful nights for users and their neighbours

3 Differences to Webasto heaters designed for other markets

■ The solution:

Air heaters designed for other markets start to idle when the target temperature is reached:

- The side-effect:
 End users feel a cold air flow from the outlets
 which makes them feel uncomfortable inside
 the vehicle
- RV-specific heaters are programmed differently. The idling effect is deactivated in all heaters inside the RV scopes of delivery to provide the best comfort for the user

4 External cabin temperature sensor is obligatory for RV applications

It is a standard in all RV scopes of delivery and provides additional advantages:

- Target temperature inside is reached more accurately
- Using the external cabin temperature sensor triggers the heater to stop the blower in stand-by mode
- In addition, the power consumption is reduced significantly

Suitable for operation in high altitudes

- Integrated altitude sensor in Air Top Evo heaters guarantees optimum heat output at high altitudes
- The MultiControl user interface allows to select an altitude operating mode for the Air Top 2000 STC

Which heating product fits your demands?


Vehicle types	Cam	per	Semi-int	egrated	Top b	ank	Integr	ated	Over 7.5 t
	6.5 m	8 m	6.5 m	8 m	6.5 m	8 m	6.5 m	8 m	over 8 m
Dual Top ST									
Air Top 2000 STC									
Air Top Evo 40									
Air Top Evo 55			_	_		I			
Thermo Top Evo									
Thermo Pro 90									
Use as main heater	l l	Jse as additi	onal heater ald	ongside exist	ing unit (e.g. G	Gas gas)	Use	as additional	heater or water heate

19

Integrated Heaters

Integrated Heaters

Webasto Dual Top ST:
The sophisticated integrated heater solution





- Dual Top ST 6
- Dual Top ST 8
 with additional
 electrical heating

See page 22



The Dual Top ST standard manual control

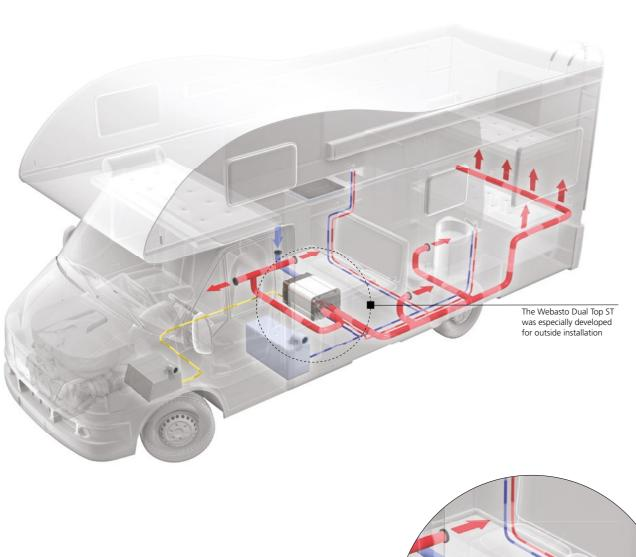
- Two knobs to choose operation mode and desired temperature
- Summer mode with either hot water at 40 °C or 70 °C
- Winter mode with air heating only or combined with hot water up to 70°C
- Autodrain function of boiler
- Additional manual or automatic antifreeze function

Technical specifications

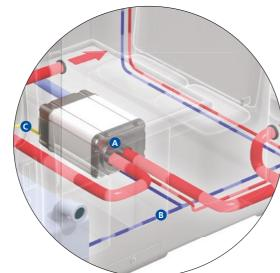
	Dual Top ST 6	Dual Top ST 8
Heating power (kW)	1.5 – 6.0	1.5 – 6.0
Additional power with electrical coil (kW)	-	1.0 – 2.0
Fuel	Diesel	Diesel
Fuel consumption (I/h)	0.19 – 0.66	0.19 – 0.66
Rated voltage (V)	12	12
Operating voltage range (V)	9 – 15	9 – 15
Rated power consumption (W)	15 – 65	15 – 65
Boiler capacity (I)	9.8	9.8
Air flow max. (m³/h)	230	230
Dimensions L x W x H (mm)	530 x 352 x 256	530 x 352 x 256
Weight (kg)	23	24

Integrated Heaters

Application Concept



- A Warm air is heated up and distributed in the vehicle via two air outlets at the heater
- B The domestic water boiler is connected directly to the fresh water tank
- Fuel lines lead to vehicle's tank or fuel return line

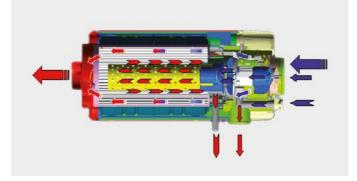


Integrated Heaters

Advantages

The advantages of Webasto Dual Top ST heaters

- Supply of warm air and hot water
- Heating power from 1.5 kW to 8 kW (with electrical coil)
- Water temperature on demand: Eco water heating up to 40°C or Boost water heating up to 70°C
- Smooth blower and burner operation for low noise and fuel consumption
- Precise and stepless cabin temperature control
- Very fast heat-up phase
- Low noise operation
- Hot water boiler for long showers
- Designed to be installed outside the vehicle for maximum space inside
- Less weight through reduced need for Gas gas bottles



How Webasto Dual Top ST heaters work

Webasto Dual Top ST is an integrated air- and water heating system that operates efficiently and cost-effectively. When the unit is switched on, the fuel pump feeds fuel from the vehicle fuel tank to the heater. Here the fuel is automatically ignited by means of a glow plug. In the combustion chamber, the flame heats up the heat exchanger. The unit takes air in from the outside for combustion purposes and the combusted exhaust is discharged to the outside.

During heating, the integrated fan takes in the cold air from inside of the vehicle and routes it through the unit. As the air flows through the heat exchanger, it heats up and is then distributed through the outlets back into the vehicle. The connected hot air ducting now spreads the air evenly throughout the vehicle interior. A temperature sensor constantly measures the interior temperature and automatically adapts the heating power output by adjusting the amount and temperature of air passing through the unit. For heating the vehicle evenly, Dual Top ST has two outlets delivering the heated air.

The advantage here is that the vehicle can be heated from two directions, guaranteeing perfect warm air distribution.

All Dual Top ST heaters have a boiler where water is being heated up to 40° or 70°C. The Dual Top ST also features a separate antifreeze mode that can be selected at the control panel and which ensures that the boiler and cabin temperatures remain above freezing point. If the water temperature falls below 6°C, the automatic drain function ensures that water is emptied from the boiler – even if the heating system is switched off. In addition, the boiler can be drained manually directly at the control panel.

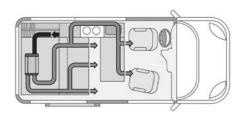
On a campsite with access to electricity, Dual Top ST versions with electrical coils can run either additionally or exclusively on 230 V electricity.

Integrated Heaters

Dual Top ST

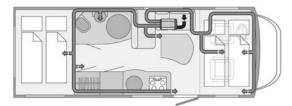
Dual Top ST – Warm air and water

The Webasto Dual Top ST is a multimode operation system to provide heating and hot water in all seasons. It can be installed outside the vehicle to free storage space.



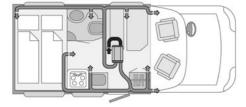


The Dual Top ST as well as the air intake can be positioned in the back. The heated air can be distributed directly through several outlets inside the living space.





Extracting heating air from an enclosure like a seat box can reduce the noise coming from the heating air ventilator. Especially in vehicles with several areas a number of air outlets positioned in different spots ensure an even distribution of heated air in the living spaces.





Mounting the air intake in a central area will provide an even air circulation throughout the interior. In addition both heater outlets are used in a similar way to distribute the heated air flow evenly in the cabin.

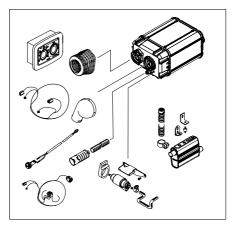
Technical specifications

	Dual Top ST 6	Dual Top ST 8
Heating power (kW)	1.5 – 6.0	1.5 – 6.0
Additional power with electrical coil (kW)	-	1.0 – 2.0
Fuels	Diesel DIN EN 590	Diesel DIN EN 590
Fuel consumption (I/h)	0.17 – 0.65	0.17 – 0.65
Rated voltage (V)	12	12
Operating voltage range (V)	10.5 – 15	10.5 – 15
Rated power consumption (W)	15 – 65	15 – 65
Boiler capacity (I)	9.8	9.8
Air flow max. (m³/h)	230	230
Dimensions L x W x H (mm)	530 x 352 x 256	530 x 352 x 256
Weight (kg)	23	24

The advantages of the Dual Top ST

- Saving space inside the vehicle
- Efficient and fast heat up
- Up to 6 kW of heating power with Diesel and additional 2 kW electrical with Dual Top ST 8
- 3 year warranty(3rd year on parts)

Scopes of delivery



Dual Top ST
External temperature sensor
Fuel pump DP42.4

Extension cable harness fuel pump 7 m

Fuel hose 5 m

Exhaust silencer

Air-intake silencer

Kit Dual Top rubber bellow

Air intake cover

L-mounting brackets

Mounting parts with shock absorbers

10 mm pipe connectors

Documentation

Dual Top ST 6

Heater (Dual Top ST 6)

Manual control panel

Extension cable control panel 3 m

Cable harness (Dual Top ST 6)



Dual Top ST 8 Heater (Dual Top ST 8) Digital control panel Extension cable control panel 3 m

Cable harness (Dual Top ST 8)

A STORY

Order number

2

3

4

5

6

 Dual Top ST 6 STD AM
 1328300B

 Dual Top ST 6 DP AM*
 1328302B

 Dual Top ST 8 STD AM
 1328303B

 Dual Top ST 8 DP AM*
 1328304B

Mounting parts

The Dual Top ST can be mounted inside and outside the vehicle. Please refer to the mounting parts section for more information.

Fuel extractor

The connection of the heater to the fuel system depends on the vehicle. Please select the right solution for your vehicle.

Air distribution

For the distribution of the hot air in your vehicle you need hoses, distributors and outlets. Please configure your air distribution system individually.

Note: Always screw the hot air ducting to the outlets at the heater for a safe application!

Water distribution

Choose the right components for each vehicle.

Note: Use quick adapters for all connections!

Accessories (optional)

For extension of your heating system you will find comfort control elements as well as other installation and system components in the separate heating catalog and a selection of components also in this catalog.

* The Diving Pump (DP) version units are specific for diving pump water systems. The standard units are suitable for pressure pump water systems only.

Please refer to our separate heating product catalog for our full range of accessories (see also page 9).

25

Air Heaters

Air Top Evo: Perfect heat even in high altitudes!





MultiControl:

The MultiControl sets new standards in terms of its modern design and user-friendliness that allows fast and intuitive operation. It includes features like an immediate start button, the ventilation function and fault code display. You can program up to three start times per day for your heater which allows the best individual comfort.



ThermoConnect TCon2:

Our new app lets you control your water and/or air heater smarter and more flexibly than ever before. Available for iOS and Android devices.

Air Heaters



■ Air Top 2000 STC

See page 28



■ Air Top Evo 40

See page 30



■ Air Top Evo 55

See page 32

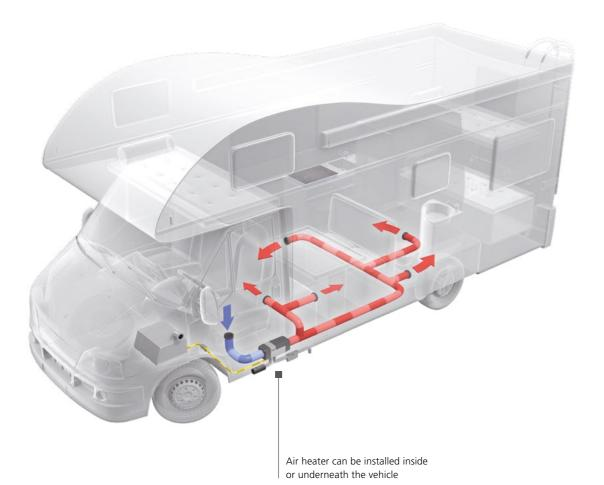
Technical specifications

	Air Top 2	Air Top 2000 STC		Air Top Evo 55
Heat power (kW)	0.9 – 2.0	1.0 – 2.0	1.5 – 3.5/4.0*	1.5 – 5.0/5.5*
Fuel	Diesel	Petrol	Diesel	Diesel
Fuel consumption (I/h)	0.12 - 0.24	0,14 - 0,27	0.18 - 0.43/0.49	0.18 - 0.61/0.67
Rated voltage (V)	12	12	12	12
Rated power consumption (W)	13 – 30	15 – 30	15 – 40/55	15 – 95/130
Air flow against 0.5 mbar (m³/h)	93	93	132/140	200/220
Dimensions L x W x H (mm)	310 x 120 x 118	310 x 120 x 118	423 x 148 x 162	423 x 148 x 162
Weight (kg)	2.6	2.6	5.9	5.9

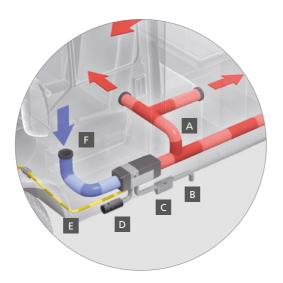
* Boost power level for a maximum duration of 6 hrs (Air Top Evo 40) or 30 min (Air Top Evo 55)

Air Heaters

Application Concept



- Hot air outlet: Hot air is distributed through a ducting system
- Exhaust pipe
- C Silanca
- D Combustion air intake
- Fuel supply leads to the vehicle fuel tank or fuel return line
- F Fresh air intake



Air Heaters

Advantages

The advantages of Webasto air heaters

- Optimum heat output at high altitudes thanks to altitude sensor (Evo range) and altitude mode integrated in MultiControl
- Heating power (for Air Top 2000 STC) from 0.9 kW to 5.5 kW
- Very compact heater for easier and faster installation
- Smooth blower and burner operation for low noise and fuel consumption
- Hot air is channeled and distributed through the motor home, ensuring a constant temperature
- Precise and stepless cabin temperature control
- Very fast heat-up phase
- Low noise operation
- Diesel-fueled, directly fed from the tank
- More space inside due to the possibility of outside installation
- Heating while driving allowed in all countries



How Webasto air heaters work

When the unit is switched on, the fuel pump feeds fuel from the vehicle fuel tank to the heater. Here the fuel is automatically ignited by means of a glow plug. In the combustion chamber, a flame is lit which heats up the heat exchanger. The unit takes air in from the outside for combustion purposes and the combusted exhaust air is discharged to the outside.

During heating, the integrated fan takes in the air to be heated through the inlet and feeds it through the unit. As the air flows through the heat exchanger, it heats up and is then distributed through the outlet.

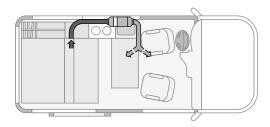
The connected hot air pipes now spread the air evenly throughout the vehicle interior. Due to the unit's own separation of the combustion circuit from the heating circuit, there is no impairment of the quality of the hot air.

A temperature sensor constantly measures the interior temperature and automatically adapts the heating power output by adjusting the amount of air passing through the unit. In this way, the temperature selected by the user is rapidly reached and maintained at a constant level

After the unit has been switched off, the combustion process is terminated in a controlled manner. For this purpose, the unit briefly goes into re-run mode to cool itself down. It is then immediately ready for restarting.

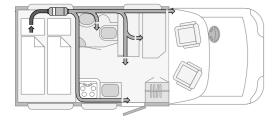
Air Top 2000 STC - quiet comfort

The quiet heater – the smallest air heater on the market. It offers excellent heat output and optimal economy.



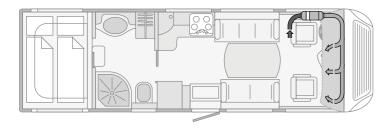


A simple air distribution system is recommended in small recreational vehicles. Heated air outlets and intake positioned as far as possible from each other ensure that the air is distributed uniformly.





The air intake system also heats the garage it operates in. An aperture returning air to the living space is then obligatory.





In large vehicles the Air Top 2000 STC is used as an additional heater for the front section for generating pleasant temperatures in this inadequately

insulated area as well.

Technical specifications

	Air Top 2000 STC		
Heating power (kW)	0.9 – 2.0	1.0 – 2.0	
Fuels	Diesel DIN EN 590, B100 Fame DIN EN 14214*, Paraffinic fuel (HVO/GTL) DIN EN 15940	E0-E10 EN 228	
Fuel consumption (I/h)	0.12 – 0.24	0.14 – 0.27	
Rated voltage (V)	12	12	
Rated power consumption (W)	13 – 30	15 – 30	
Air flow against 0.5 mbar (m³/h)	93	93	
Dimensions L x W x H (mm)	310 x 120 x 118	310 x 120 x 118	
Weight (kg)	2.6	2.6	

* Recommendation: max. one season only due to aging of the fuel.

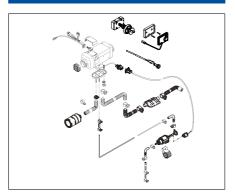
The advantages of the Air Top 2000 STC

- Short heating-up times thanks to effective output
- Low operating costs
- Available as a complete installation kit for quick and simple retrofitting
- Very compact dimensions
- Silent fuel pump DP42.4 as standard

The comfort scope of delivery has the following additional advantages:

- MultiControl user interface is already included
- Altidude adjustment up to 2,200 m possible
- Additional functions like ventilation mode and timer included
- Even more silent

Scopes of delivery



Air Top 2000 STC

MAM:	* heater

External temperature sensor

Extension fuel pump cable harness 7 m

Fuel hose 5 m

Fuel pump DP42.4

Mounting parts

Documentation

Standard scope of delivery (1)

Cable harness

Small air intake silencer with hose 40 cm

Flexible exhaust tube 60 cm

Rotary selector switch

Standard exhaust silencer



Comfort scope of delivery (2)

Big air intake silencer with hose 40 cm

Flexible exhaust tube 80 cm

MultiControl RV/MAR ATE with altitude mode

Thermo Top exhaust silences



* Manual altitude mode

Order number

Air Top 2000 STC D 12 V RV Standard 9032154D Air Top 2000 STC D 12 V RV Comfort 9032155D Air Top 2000 STC P 12 V RV Standard 9037572B Air Top 2000 STC P 12 V RV Comfort 9037573B

Mounting parts

2

3

4

5

For best mounting of each heater, please refer to our dedicated mounting accessories.

Fuel extractor

The connection of the heater to the fuel system depends on the vehicle. Please select the right solution for each vehicle.

Air distribution

For the distribution of the hot air in a motorhome, you need hoses, distributors and outlets. Please compose the air system individually.

Accessories (optional)

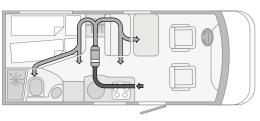
For extension of your heating system you will find comfort control elements as well as other installation and system components in the separate heating catalog and a selection of components also in this catalog.

Please refer to our separate heating product catalog for our full range of accessories (see also page 9).

29

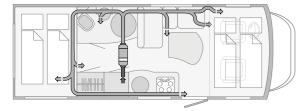
Air Top Evo 40 – efficient & silent

High-output, compact, quiet and up to 2,200 m altitude capability, the heater is ideally suited for the most rigorous requirements. For higher altitude requirements a heater up to 5,500 m altitude capability is available. It can be upgraded with the MultiControl panel to offer additional operation modes depending on individual heating requirements.



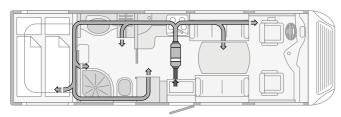


Depicted here is an underfloor heater operating in recirculated air mode with four outlets. The entrance area is heated indirectly by the intake line.





In top-bank vehicles the upper sleeping area should be heated with a separate outlet. The same is recommended for the garage.





In vehicles consisting of several separate areas a sufficient number of outlets must be installed for a uniform distribution of heat. The air intake is at a central location in the vehicle.

The advantages of the Air Top Evo 40

- Up to 4.0 kW heat output
- Very low electrical power consumption thanks to Intelligent Blower Control
- Very silent operation thanks to low blower speed and silent fuel pump DP42.4
- Flame detection through exhaust gas temperature sensor
- Automatic altitude adjustment up to 2,200 m as a standard
- Additional available automatic high altitude adjustment up to 5,500 m
- Automatic cold start function for quick warm-up

What is the Intelligent Blower Control?

Thanks to the control of several parameters, the heating regulation can optimize the heating output and the blower speed, resulting in:

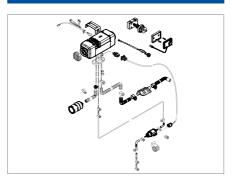
- Low electrical consumption and low noise in regular operation (lower motor speed but same heat output)
- High heat output availability for applications with higher back pressure

Technical specifications

	Air Top Evo 40
Heating power, control range/boost (kW)	1.5 – 3.5/4.0*
Fuels	Diesel DIN EN 590, B100 Fame DIN EN 14214**, Paraffinic fuel (HVO/GTL) DIN EN 15940
Fuel consumption, control range/boost (I/h)	0.18 - 0.43/0.49
Rated voltage (V)	12
Rated power consumption (W)	15 – 40/55
Air flow against 0.5 mbar (m³/h)	132/140
Dimensions L x W x H (mm)	423 x 148 x 162
Weight (kg)	5.9

* Boost power level for a maximum duration of 6 hrs. * Recommendation: max. one season only due to aging of the fuel.

Scopes of delivery



Air Top Evo 40

Heater with (pressure) altitude sensor

RV cable harness with integrated DP42.4 cable

External temperature sensor 2.5 m

Fuel hose 5 m

Air Intake silencer Air Top Evo

Fuel pump DP 42.4

Exhaust silencer

Mounting parts

Documentation

Standard scope of delivery

Rotary selector switch

Flexible air intake tube 30 cm

Extension cable harness fuel pump 3 m

Flexible exhaust tube 80 cm



Comfort Scope of delivery

MultiControl RV/MAR ATE

Flexible air intake tube 50 cm

Extension cable harness fuel pump 5 m $\,$

Flexible exhaust tube 1.1 m



Order number

 Air Top Evo 40 D 12 V RV Standard
 9029235C

 Air Top Evo 40 D 12 V RV Comfort
 9029236D

 Air Top Evo 40 D 12 V HA RV Comfort
 9038982B

HA = suitable for very high altitudes of up to 5,500 m Non HA = suitable for altitudes of up to 2,200 m

Mounting parts

2

3

4

5

For best mounting of each heater, please refer to our dedicated mounting accessories.

Fuel extractor

The connection of the heater to the fuel system depends on the vehicle. Please select the right solution for your vehicle.

Air distribution

For the distribution of the hot air in a motorhome, you need hoses, distributors and outlets.
Please compose the air system individually.

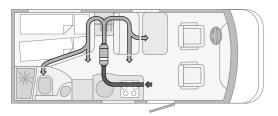
Accessories (optional)

For extension of your heating system you will find comfort control elements as well as other installation and system components in the separate heating catalog and a selection of components also in this catalog.

Please refer to our separate heating product catalog for our full range of accessories (see also page 9).

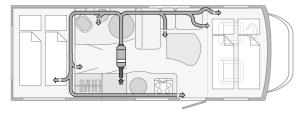
Air Top Evo 55 – efficient & silent for extreme conditions

Extremely powerful, compact and quiet, this heater ensures a comfortable climate for larger motorhomes even under the harshest conditions and satisfies the most demanding requirements. It can be upgraded with the multi mode control panel to offer additional operation modes depending on individual heating requirements.



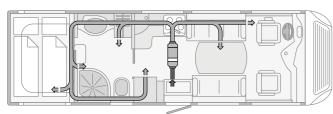


Depicted here is an underfloor heater operating in recirculated air mode with four outlets. The entrance area is heated indirectly by the intake line.





In top-bank vehicles the upper sleeping area should be heated with a separate outlet. The same is recommended for the garage.





In vehicles consisting of several separate areas a sufficient number of outlets must be installed for a uniform distribution of heat. The air intake is at a central location in the vehicle.

The advantages of the Air Top Evo 55

- Up to 5.5 kW heat output
- Very low electrical power consumption thanks to Intelligent Blower Control
- Very silent operation thanks to low blower speed and silent fuel pump DP42.4
- Flame detection through exhaust gas temperature sensor
- Automatic altitude adjustment up to 2,200 m as standard
- Automatic cold start function for quick warm-up
- Compatible with MultiControl digital control panel

What is the Intelligent **Blower Control?**

Thanks to the control of everal parameters, the heating regulation can optimize the heating output and the blower speed, resulting in:

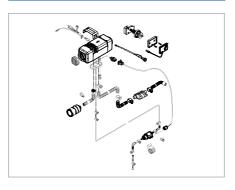
- Low electrical consumption and low noise in regular operation (lower motor speed but same heat output)
- High heat output availability for applications with higher backpressure

Technical specifications

	Air Top Evo 55	
Heating power, control range/boost (kW)	1.5 – 5.0 / 5.5*	
Fuels	Diesel DIN EN 590, B100 Fame DIN EN 142 Paraffinic fuel (HVO/GTL) DIN EN	
Fuel consumption, control range/boost (I/h)	0.18 - 0.61/0.67	
Rated voltage (V)	12	
Rated power consumption (W)	15 – 95/	
Air flow against 0.5 mbar (m³/h)	200/220	
Dimensions L x W x H (mm)	423 x 148 x 162	
Weight (kg)	5.9	

^{*} Boost power level for a maximum duration of 6 hrs. ** Recommendation: max. one season only due to aging of the fuel.

Scopes of delivery



Air Top Evo 55

Heater with (pressure) altitude sensor

RV cable harness with integrated DP42.4 cable

External temperature sensor 2.5 m

Fuel hose 5 m

Air-intake silencer Air Top Evo

Exhaust silencer

Fuel pump DP42.4

Mounting parts

Documentation

Standard scope of delivery

Rotary selector switch

Flexible air intake tube 30 cm

Extension cable harness fuel pump 3 m

Flexible exhaust tube 80 cm



Comfort scope of delivery

MultiControl RV/MAR ATE

Flexible air intake tube 50 cm

Extension cable harness fuel pump 5 m

Flexible exhaust tube 1.1 m



Order number

2

3

4

5

Air Top Evo 55 D 12 V RV Standard Air Top Evo 55 D 12 V RV Comfort 9029244C 9029245D

Mounting parts

For best mounting of each heater, please refer to our dedicated mounting accessories.

Fuel extractor

The connection of the heater to the fuel system depends on the vehicle. Please select the right solution for your vehicle.

Air distribution

For the distribution of the hot air in a motorhome, you need hoses, distributors and outlets. Please compose the air system individually.


Accessories (optional)

For extension of your heating system you will find comfort control elements as well as other installation and system components in the separate heating catalog and a selection of components also in this catalog.

Please refer to our separate heating product catalog for our full range of accessories (see also page 9).

Thermo Top Evo:

The popular parking heater adapted to RV needs





MultiControl:

The MultiControl sets new standards in terms of its modern design and user-friendliness that allows fast and intuitive operation. It includes features like an immediate start button, the ventilation function and fault code display. You can program up to three start times per day for your heater which allows the best individual comfort.



ThermoConnect TCon2:

Our new app lets you control your water and/or air heater smarter and more flexibly than ever before.

Available for iOS and Android devices.

Water Heaters



■ Thermo Top Evo





■ eThermo Top Eco





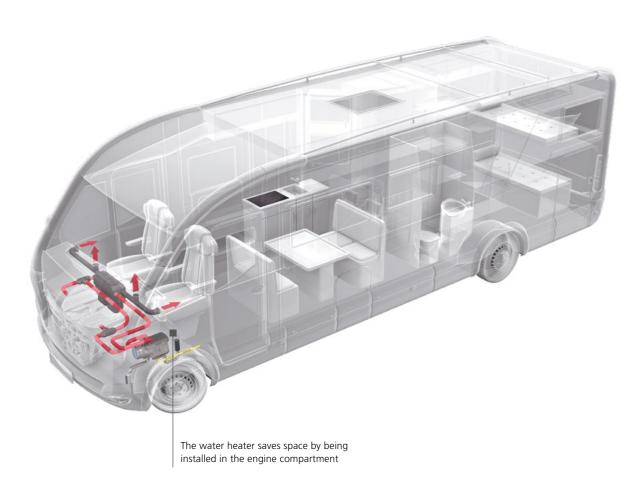
■ Thermo Pro 90

See page 42

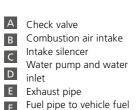
Technical specifications

	Thermo Top Evo	Thermo Pro 90	eThermo Top Eco
Heating power (kW)	1.8 – 5.0	1.8 – 7.6/9.1	2.0/3.0
Fuel	Diesel	Diesel	230 V ~
Fuel consumption (I/h)	0.22 - 0.62	0.15 – 0.9/1.1	_
Rated voltage (V)	12	12	12 – 14
Operating voltage range (V)	11 – 16.5	10.5 – 16	220 – 230
Rated power consumption (W)	10 – 33	37 – 83/90	-
Dimensions L x W x H (mm)	218 x 91 x 147	355 x 131 x 232	181 x 91 x 133
Weight (kg)	2.1	4.9	1.2

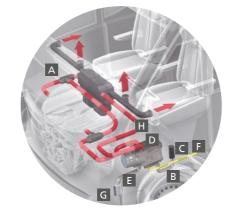
Application Concept



The Thermo Top Evo can also be integrated into the existing water heating system.



tank
G or to fuel return pipe
Exhaust silencer
Hot water outlet



Water Heaters

Advantages

The advantages of a Webasto water heater

- Supply of warmth via the air outlets in the dash board (Thermo Top Evo)
- Cabin heating and optional pre-heating of the engine
- Heating power from 2 kW up to 9 kW
- Less emissions due to engine pre-heating
- Very fast heat-up phase
- Quiet-running, low noise operation
- Diesel-operated, directly fed from the vehicle tank or electrically driven via 230 V power socket

How Webasto water heaters work

When the unit is switched on, the fuel pump feeds fuel from the vehicle fuel tank to the heater. Here the fuel is automatically ignited by a glow plug. If combustion does not occur immediately, the unit automatically repeats the start-up procedure. A flame is ignited in the combustion chamber which heats up the heat and the coolant exchanger. The unit takes air from the outside for combustion purposes and the combusted exhaust air is discharged to the outside.

During heating an internal circulation pump feeds the water glycol mixture through the unit. As the water glycol mixture flows through the heat exchanger, it heats up. In the connected water circulation system, heat exchangers then transfer the energy to the interior and the engine.

Once the vehicle interior or engine has warmed up, the heat requirement is reduced and the water temperature continues to rise. At a pre-set temperature threshold the unit reduces output at this moment or goes into standby mode.

The heating procedure automatically restarts when the water temperature drops below a certain level. The unit thus adapts the heat output automatically to the heat requirement.

After the unit has been switched off, the combustion process is terminated in a controlled manner. For this purpose, the unit briefly goes into re-run mode to cool itself down. It is then immediately ready for restarting.



Thermo Top Evo



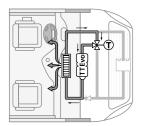
9042116A

9042120A

1325954A

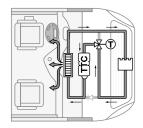
Thermo Top Evo RV Classic

The Thermo Top Evo is adapted to the specific needs of RV enthusiasts. It allows unlimited heating and offers the double function of heating the cabin and preheating the engine.



The Thermo Top Evo preheats automatically the cabin and the motor:

First, the hot water circulates in the vehicle's water circuit, thus heating up the cabin. All available heat is transferred via the vehicles' blower system to the driver's cabin.



When the cabin is warm enough, the thermostat valve opens and the engine is also heated up by the hot water. The effect can even be increased by reducing the blower speed at the air outlets

The advantages of the Thermo Top Evo

- Smallest heater on the market
- More comfort in the front of the vehicle thanks to warmth supplied via the air outlets in the dashboard
- Operated by the MultiControl
- Very fast heat-up phase
- Low noise

What is the new generation about?

- Stepless heating power adjustment between 1.8 and 5 kW
- Less start-stops
- Exhaust temperature control for optimized environmental conditions
- Mainswitch with blinking code (analog control)

Basic scope of delivery and basic installation kit



Thermo Top Evo RV Classic

Basic scope of delivery

Heater (Thermo Top Evo RV Classic)

Coolant pump 4847 Econ with bracket

Fuel pump DP42.4 with bracket

Mounting parts water

Documentation

Basic installation kit

Exhaust silencer

Wiring harness heater

Wiring harness relay fuse holder

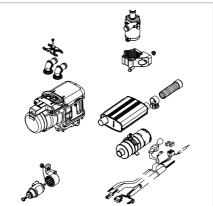
Mounting parts exhaust

Combustion air silencer

Wiring harness coolant pump 0.6 m

Vehicle specific parts

See available specific installation klts



2

3

4

5

6

specific installation kit is recommended in addition to the Basic scope of delivery and Basic installation kit.

In order to perform a complete application, a vehicle

Thermo Top Evo Fiat Ducato MC MY17 1325657A (covers engines 2,3 JTD 96KW and

Basic heater scope of delivery

Thermo Top Evo D 12 V RV Classic

Basic installation kit

Thermo Top Evo RV Classic

Specific installation kits

Basic installation kit

109 kW AAC and AC manual)

Thermo Top Evo Iveco Daily MC MY17 1326237B

Thermo Top Evo Additional Kit ACC

Fiat Ducato MC MY17

For the latest list of available vehicle specific installation kits please contact your Webasto Service Center.

User interface

To control the heater please choose a user interface such as a switch or a timer from the accessory catalog.

Mounting parts

Are included in specific kits or are available as separate accessories. To identify the necessary parts please contact your Webasto Service Center.

Accessories (optional)

For extension of your heater system you will find comfort control elements as well as other installation and system components in the separate heating catalog as well as in this catalog.

Please refer to our separate heating product catalog for our full range of accessories (see also page 9).

Technical specifications

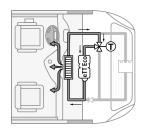
	Thermo Top Evo
Hea ting power (kW)	1.8 – 5.0
Fuels	Diesel DIN EN 590, Paraffinic fuel (HVO/GTL) DIN EN 15940
Fuel consumption (I/h)	0.22 – 0.62
Rated voltage (V)	12
Operating voltage range (V)	11 – 16.5
Rated power consumption (W)	10 – 33
Dimensions L x W x H (mm)	218 x 91 x 147
Weight (kg)	2.1

eThermo Top Eco



eThermo Top Eco

Extremely small dimensions and weight, the electrical heater eThermo Top Eco convinces with no emission in operation. The pure electrical heater will operate with the 230 V network of the vehicle. A further highlight of the heater is the integrated smart trickle charge function of the vehicle's battery.



The eThermo Top Eco preheats automatically the cabin and the motor:

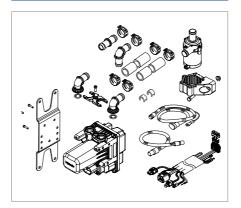
First, the hot water circulates in the vehicle's water circuit, thus heating up the cabin. All available heat is transferred via the vehicles' blower system to the driver's cabin.

The advantages of the eThermo Top Eco

- No emissions in operation
- Extremely small and light, weighting only 1.2 kg
- Trickle charge function of the vehicle's battery
- Low noise



Scopes of delivery



eThermo Top Evo

Basic scope of delivery

Heater (eThermo Top Eco)

Cable harness

Mounting cable

Mounting parts

Documentation

Coolant Pump 4847 Econ

Installation kit

Heater bracket

Wiring harness fan control

Wiring harness relay fuse holder

Coolant hose 2 m

Connecting pipes water

Mounting parts water

Technical information

Basic heater scope of delivery

eThermo Top Eco 20 P Basic eThermo Top Eco 30 P Basic 1330002A 1330003A

Installation kit

2

3

4

5

6

In order to perform a complete application the Mounting Part Set is needed in addition to the Basic scope of delivery.

Basic Mounting Part Set

eThermo Top Eco P

1330001A

Fuel extractor

The connection of the heater to the fuel system depends on the vehicle. Please select the right solution for your vehicle.

Control options

The heater is easily activated by providing 230 V power to it. This can be achieved e.g. via a switch or timer.

Mounting parts

For best mounting of each heater, please refer to our dedicated mounting accessories.

Accessories (optional)

For extension of your heater system you will find control elements as well as other installation and system components in the separate heating catalog as well as in this catalog.

Technical specifications

	eThermo Top Eco 20 P	eThermo Top Eco 30 P
Heating power (kW)	2	3
Fuels	electrically powered	electrically powered
Power supply (V) (50 Hz)	230	230
Required power supply amperage (A)	≥ 10	≥ 16
Output voltage (V)	12 – 14	12 – 14
Electrical power input @230 V (kW)	2	3
Battery charge function* (W)	25	25
Dimensions L x W x H (mm)	181 x 91 x 133	181 x 91 x 133
Weight (kg)	1.2	1.2

^{*} Depending on thermal load and ambient conditions to supply power to circulation pump and vehicle fan and protect against battery discharge.

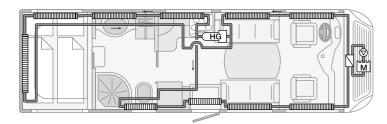
Please refer to our separate heating product catalog for our full range of accessories (see also page 9).

Thermo Pro 90



Thermo Pro 90

The Thermo Pro 90 enables the pre-heating of the passenger compartment in medium to large vehicles and optional engine pre-heating.

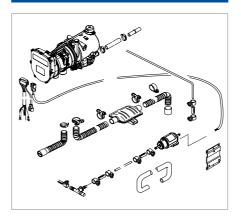


When several convectors are applied, a parallel distribution should be chosen. That way you ensure that even the last convector is still performing perfectly.

The advantages of the Thermo Pro 90

- Wide heating power range from 1.8 to 9.1 kW
- Low weight, compact design
- High operational readiness of vehicles even at low temperatures
- Automatic altitude adjustment up to 3,500 m

Scopes of delivery



Thermo Pro 90
Basic heater incl. U4840
Fuel pump DP42.4

Mounting kit standard

Exhaust system with exhaust silencer
Wiring harness with fuse holder

Extension wiring harness for fuel pump 5 m

Fuel hose 6 m

Documentation

Combustion system with air intake silencer

Mounting parts

Order number

Thermo Pro 90 D 12 V Basic

9023075C

Mounting Kit Thermo Pro 90

12 V Standard

9024620A

User interface

2

3

4

To control the heater please chose a user interface such as a switch or a timer from the accessory catalog.

Water system

For distribution and conversion of heat within the vehicle, you need additional pipes, valves etc.

Accessories (optional)

For extension of your heater system you will find comfort control elements as well as other installation and system components in the separate heating catalog as well as in this catalog.

Technical specifications

	Thermo Pro 90
Heating power, control range/boost (kW)	1.8 – 7.6/ 9.1
Fuels	Diesel DIN EN 590, B100 FAME DIN EN 14214*, Paraffinic fuel (HVO/GTL) DIN EN 15940
Fuel consumption, control range/boost (I/h)	0.15 – 0.90/1.1
Rated voltage (V)	12
Operating voltage range (V)	10.5 – 16
Rated power consumption (W)	37 – 83/90
Dimensions L x W x H (mm)	355 x 131 x 232
Weight (kg)	4.9

* Recommendation: max. one season only due to aging of the fuel.

Please refer to our separate heating product catalog for our full range of accessories (see also page 9).



Main Accessories for Heating Systems

Control Elements	4
Exhaust System	۷
Fuel System	5
Hot Air System	5
Water System	6
Mounting Parts	6
Electrical Accessories	7
Maintenance and Diagnostics	7

Control Elements

Wireless		Air Top 2000 STC	Air Top Evo 40/55	Thermo Top Evo	Thermo Pro 50 Eco	Thermo Pro 90	Thermo Top Pro 120/150	Dual Top ST	Order number
•	ThermoConnect TCon2								
	 12/24 V, Available control functions: heating, ventilation, setting of timers, heating time management (HTM) Individual operating time between 1 minute – 24 hours and continuous heating Multiple vehicle control with one app possible 2G and 4G based control unit with integrated antenna Including push button with integrated temperature sensor and operation indicator App available for Android, iOS and Web App my.webasto-connect.com for every web connected device Alexa skill myWebasto available for Alexa capable devices 	•	•	•	•	•	•		9040223B
	Remote control Telestart T99								
900	- 12 V - Available control functions: heating, ventilation - Individual operating time between 10 – 120 minutes and continuous heating - Incl. one handheld transmitter with battery, receiver, self-adhesive window antenna and wiring harness								9039217A
	Hand-held transmitter T99								
OFF	- Incl. battery, - Included in kit 9039217A, - Up to four transmitters can be connected			•		•	•	•	9039224A
	Y-adapter for wiring harness								
	For connecting a second control element								1319820A
Wired									
	MultiControl Mar RV ATE								
Ilebonds	- 12/24 V - Available control functions: heating, ventilation - 21 activatable timer (3 preselectable on-times per day, programmable for 7 days in advance) - Quick start button - Individual operating time between 10 – 120 minutes and continuous heating - Quick and intuitive operation thanks to a large TFT display and multifunction button - Cover panel dimensions (L x W) 68 x 48 mm - Installation depth: 15 mm - Including adhesive pad - Pre-set to Air Top 2000 STC, all other air heaters can be selected								9030910E
	MultiControl Mar RV TT								
I-Jebosia	- 12/24 V - Available control functions: heating, ventilation, - 21 activatable timer (3 preselectable on-times per day, programmable for 7 days in advance) - Quick start button - Individual operating time between 10 – 120 minutes and continuous heating - Quick and intuitive operation thanks to a large TFT display and multifunction button - Cover panel dimensions (L x W) 68 x 48 mm - Installation depth: 15 mm - Including adhesive pad - Pre-set to Thermo Top Evo, all other water heaters			•	•	•	•		9030911D

Control Elements

		Air Top 2000 STC	Air Top Evo 40/55	Thermo Top Evo	Thermo Pro 50 Eco	Thermo Pro 90	Thermo Top Pro 120/150	ST	
		r Top 2	r Top E	ermo	ermo	ermo	ermo	Dual Top ST	
	Standard control Dual Top	Ā	Ā	두	<u></u>	<u></u>	F	۵	Order number
To the second se	Possible selection of various heating modes for domestic water and air heating, boiler drainage and anti-freeze functions							-	1319988A
	Digital control Dual Top								
*** Control of the co	Comes as standard with Dual Top ST 8, all functions of the manual control plus electric heater activation, programmable timer and remote activation and control							•	1320808A
	Control element incl. operating manual for Dual Top ST 6							-	9021150B
Switches Rotary selector switch									
o Kyebasto	 12/24 V Available control functions: steplessly adjustable heating With operation indicator and fault display by blink code Cover panel dimensions: Ø 49 mm Installation depth 55 mm 		•						1322581A
	Rotary selector switch with automatic altitude adjustment								
Ayebasto	- 12/24 V - With switch function and light - Cover panel Ø 49 mm - Installation depth including plug: 55 mm, - For Air Top Evo heaters with automatic altitude compensation		•						1322703A
	Installation cover panel								
	– For rotary selector switch (1322581A) – Cover panel dimensions (L x W): 84 x 41.6 mm		•						1319733A
,	Rocker switch ON/OFF								
	 12/24 V Available functions: ON/OFF-switch LED to indicate heater operation Cover panel dimensions (L x W): 23 x 23 mm (drilling hole 20 mm) 				•	•	•		9032550A

AT.

Exhaust System

		Air Top 2000 STC	Air Top Evo 40/55	Thermo Top Evo	Thermo Pro 50 Eco	Thermo Pro 90	Thermo Top Pro 120/150	Thermo plus 230/300/350	Dual Top ST	Order number
Da	Exhaust pipe reducer sleeve Di = 22, Da = 24, L = 40, stainless steel		-	•	-				-	1320382A
Di	Flexible pipe stainless steel Di = 22, Da = 26, L = 1000, with end cap Di = 24, Da = 28, L = 10000 Di = 38, Da = 41, L = 5000 Di = 38, Da = 41, L = 10000 Di = 38, Da = 41, L = 20000	•	-	-	•	•	•		•	1322414A 1321523A 1321540A 1321541A 1321539A
Di	Protection cap L = 17, stainless steel Di = 26, for flexible exhaust pipe Di = 38, for flexible exhaust pipe, 10 pieces Di = 28, for flexible exhaust pipe	•	•	•	•	•			•	1320109A 1321753A 1320217A
Di	Heat protection hose Di = 28, Da = 38, L = 324, fiberglass, with cover, non-flammable, interior resistant to temperatures up to 500 °C	•		•	•				•	1319670A
Di	Flexible heat protection hose Di = 70, Da = 120, L = 1850, fiberglass					•	•	•	•	1320830A

Exhaust System

		Air Top 2000 STC	Air Top Evo 40/55	Thermo Top Evo	Thermo Pro 50 Eco	Thermo Pro 90	Thermo Top Pro 120/150	Thermo plus 230/300/350	Dual Top ST	Order number
Di.	Flexible heat protection hose L = 10000 Di = 28, GA-A Di = 45, GA2-A	•		•	-		•		•	1321601A 1321602C
	Spacer ring for exhaust pipe Di = 25, Da = 48, W = 21, for flexible pipe	•		•	-				-	1317843A
Da	Exhaust connecting pipe Da = 24, L = 50, stainless steel		•						•	1319937A
Da M10x1	Exhaust connecting pipe L = 65, stainless steel Da = 24 Da = 38, with condensate drain						-		•	1319935A 1320959A
Di-97	Exhaust elbow Di = 24, Da = 24, L = 97, stainless steel without condensate drain with condensate drain		•						•	1320383A 1320378A

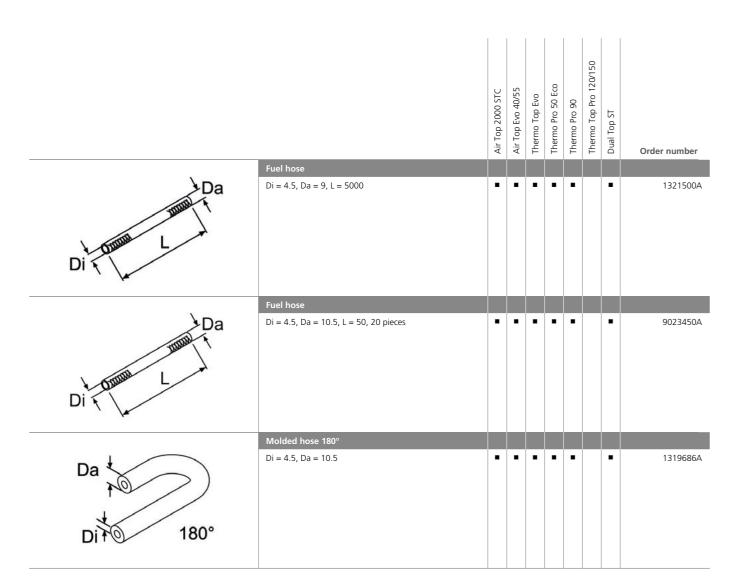
Exhaust System

		Air Top 2000 STC	Air Top Evo 40/55	Thermo Top Evo	Thermo Pro 50 Eco	Thermo Pro 90	Thermo Top Pro 120/150	Thermo plus 230/300/350	Dual Top ST	Order number
26 Di 22 65,2	Exhaust elbow Di = 22, aluminium, without condensate drain	•		•	-				•	1320117A
000000	Condensate drain L = 128, M10x1, with mounting parts, copper	•	•	-	-	•	•		•	92621A
Da Di	Exhaust silencer Da = 22, L = 179, W = 45, stainless steel	•		-	-				•	1320910A
	Insulating sleeve L = 120, W = 108, glass fabric, for exhaust silencers 1320841A, 1320895A and 1320488A	•	•	•	-				•	1320848A
116 206	Exhaust silencer Da = 38, L = 206, W = 57, steel, surface protection zinc powder paint for temperatures up to 600 °C					•	•			1320840A

Exhaust System

	Exhaust silencer	Air Top 2000 STC	Air Top Evo 40/55	Thermo Top Evo	Thermo Pro 50 Eco	Thermo Pro 90	Thermo Top Pro 120/150	Thermo plus 230/300/350	Dual Top ST	Order number
189 Da 129	Da = 38, L = 270, stainless steel					-	•			1321397A
170 Da 85 45	Exhaust silencer L = 170, W = 85, H = 45 Da = 22, stainless steel Da = 22, zinc powder paint surface protection for temperatures up to 650 °C, stainless steel Da = 24, steel, zinc powder paint surface protection for temperatures up to 650 °C	-		•	•				•	1320895A 1320841A 1320372A
	End fixing kit for flexible pipe Di 22 mm	-		•	•				•	1317567A
B	Insulating tape L = 50000, W = 60, white, fibre glass, temperature up to 450 °C, 2 mm thick	-	-	•	-	-	-	-	-	1320357A

Fuel System



Fuel System

		Air Top 2000 STC	Air Top Evo 40/55	Thermo Top Evo	Thermo Pro 50 Eco	Thermo Pro 90	Thermo Top Pro 120/150	Dual Top ST	Order number
	Fuel extractor, T-piece kit								
H	L = 50, H = 33, steel, zinc coated, 8 x 6 x 8	•	•		•	•			9035126A
	H-shaped fuel extractor								
50	$L = 50$, $H = 28$, steel, zinc coated, extraction at 90° elbow								
	6 x 5 x 6	•	•	•	•	•		•	1319520A
	8 x 5 x 8	•	•	•	•	•		•	1320574A
28	10 x 5 x 10	•	•	•	•	•		•	1320806A

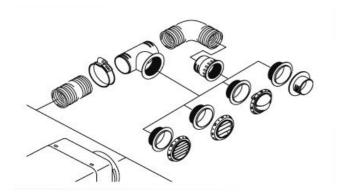
Advantages and Features

Webasto offers the whole range for professional air ducting in recreational vehicles. High quality components combined with high flexibility to fit any application, this is what the Hot Air Ducting System (HADS) stands for!



The advantages:

- Full range of mounting parts needed for any application
- Coloured air outlets, black, white, grey and brown fitting to any interior
- Fast mounting without screws possible
- Direct mounting on the wall possible (screws not visible in vehicle)
- Same design for the air outlets 60 mm and 90 mm
- Fast and easy installation, also in small spaces
- High flexibility with reduction parts diameter 90/80 and 90/60



More features:

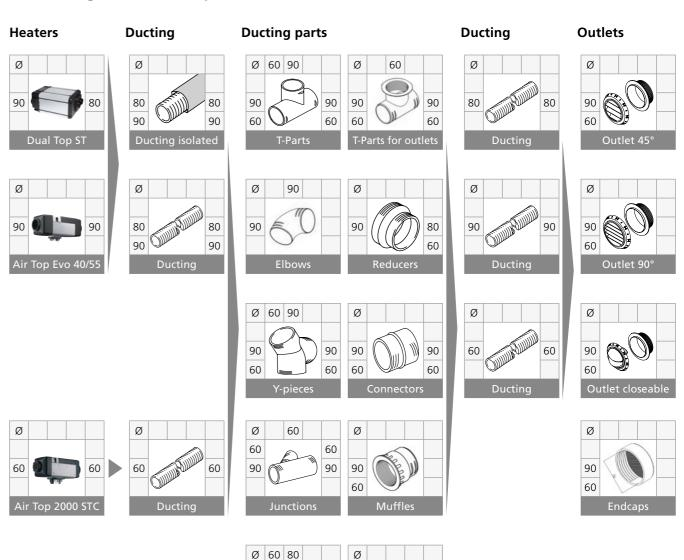
High temperature resistance from -40 °C up to +140 °C PA6.6 GF30 glass fibre reinforced synthetic material Multiple combination possibilities to suit any application

Webasto is not liable for applications made with non-Webasto air ducting parts, especially for parts not guaranteeing high temperature resistance.

Hot Air System

Combination Possibilities

Air ducting combination possibilities:



Please refer to our separate heating product catalog for our full range of accessories (see also page 9).

Air Flow Resistance Calculation

To ensure correct application with the correct air distribution system, it is important to have a continuous main line with openings that cannot be closed. The sum of the resistance points of the main line must not exceed the maximum number of resistance points for each air heater model. Lines branching off from the main line are not taken into account.

Consequently, the branches can also be designed with closable outlets. In the following table, several air ducting parts are listed. Exceeding the number of points (excessive air resistance of the heating air system) is detected by the heater after starting. For safety reasons, continuous heating operation is then no longer possible and the heater switches to control pause.

			max. 3	r Top 2000 ST 25 resistance	points	max. 5 / max. 3	Air Top Evo 40 550 resistance Air Top Evo 55 875 resistance 80/90 mm inle	points : points
			Dim. in mm	0/60 mm inle	ld.	Dim. in mm	ld.	
Intake grill/grille			60	24	1320163A	90	65	1310581A
Flexible tubing per meter			55	30	various	80	27	various
Di			60	27	various	90	25	various
Additional for elbow in flexible tube			55	10	various	80	7	various
			60	8	various	90	6	various
Reducing adapter			60>55	27	1320127A	90>60	211	1320760A
D1a D2a	60		-	-	-	90>80	45	1320925A
Hose connector			55	12	1319473A	80	5	1319476A
Da			60	10	1320469A	90	5	1319869A
Elbow in flexible tube			-	-	-	80	50	1319272A
Da			-	-	-	90	77	1320706A
Branch Dla Dla Dla	*	4	60/60/60	9	1320472A	90/60/90	8	1320707A
Branch D2a D1a D1a	*	7	60/60/60	21	1320472A	80/80/80	50	1319315A
Y-piece			-	-	-	80/55/55	230	1320753A
D2a D1a			_	-	-	80/60/60	201	1320471A
D2a		A			-	90/80/80	50 42	1320375A 1320470A

Hot Air System

Air Flow Resistance Calculation

		_	max. 3	r Top 2000 ST 25 resistance 0/60 mm inle	points	max. 5 max. 3	: points : points	
		Dim	n. in mm	Points	Id.	Dim. in mm	30/90 mm inle	ld.
T-piece Da	4	- 1	60/60/60	13	1320474A	90/90/90	13	1320473A
T-piece Da Da Da	*	•	60/60/60	63	1320474A	90/90/90	61	1320473A
Distributor with control valve			55/55/55	19	1319224A	90/90/90	21	1320926A
Di Di		Y'	60/60/60	20	1320352A	_	_	_
Threaded T-piece		-1	60/60/60	8	1320476A	90/60/90	11	1320475A
Threaded T-piece		- †	60/60/60	36	1320476A	90/60/90	254	1320475A
Closeable air outlet		1	Ø60/black	59	1320206A	-	-	-
		Q	Ø60/white	59	1320207A	Ø90/white	50	1320713A
			Ø60/grey	59	1320937A	Ø90/black	50	1320355A
		Ø	60/brown	59	1320208A	Ø90/grey	50	1320714A
Outlet 45°		Ø 60)	/45°/black	139	1320204A	-	-	-
		Ø60/	45°/white	139	1320205A	Ø 90/45°/black	134	1320709A
	111	Ø 60)/45°/grey	139	1320933A	Ø90/45°/white	134	1320710A
		Ø60/4	45°/brown	139	1320761A	Ø 90/45°/grey	134	1320354A
Outlet 90°		Ø 60 <i>)</i>	/90°/black	35	1320934A	-	_	-
		Ø60/	90°/white	35	1320935A	Ø90/90°/black	33	1320932A
		Ø60)/90°/grey	35	1320936A	Ø90/90°/grey	33	1320712A
		Ø60/9	90°/brown	35	1320762A	Ø60/90°/white	33	1320711A
Wall socket			60	10	1320923A	-	-	-
			-		_	90	12	1320924A
			60	24	1322405A	-	-	-

Hot Air System

Air Top 2000 STC	Air Top Evo 40/55	Dual Top ST

Order number



Flexible pipe	
Di = 55, L = 10000, black, APK	 ■ 1322082A
Di = 55, L = 10000, PAK	 ■ 1321701B
Di = 55, L = 2000, black, APK	 ■ 1315889A
Di = 55, L = 2000, grey, PAPK	 ■ 1321580B
Di = 55, L = 25000, black, APK	 ■ 1311891C
Di = 55, L = 25000, grey, PAPK	 ■ 1311896C
Di = 60, L = 10000, black, APK	 ■ 1322083C
Di = 60, L = 10000, grey, PAPK	 ■ 1321727C
Di = 60, L = 10000, PAK, black	 ■ 1321692B
Di = 60, L = 2000, black, APK	 ■ 1321574B
Di = 60, L = 2000, grey, PAPK	 ■ 1321504A
Di = 60, L = 20000, PAK, black	 ■ 1321697B
Di = 60, L = 25000, black, APK	 ■ 1311892C
Di = 60, L = 25000, grey, PAPK	 ■ 1311898C
Di = 60, L = 5000, black, APK	 ■ 1321575C
Di = 80, L = 1000, AA, grey	 ■ 1321531A
Di = 80, L = 10000, AA, grey	 ■ 1321533A
Di = 80, L = 10000, black, APK	 ■ 1321718C
Di = 80, L = 10000, grey, PAPK	 ■ 1321729B
Di = 80, L = 10000, PAK	 ■ 1322147B
Di = 80, L = 2000, black, APK	 ■ 1321576C
Di = 80, L = 2000, grey, PAPK	 ■ 1321582B
Di = 80, L = 25000, black, APK	 ■ 1311893C
Di = 80, L = 25000, grey, PAPK	 ■ 1311900C
Di = 80, L = 5000, black, APK	 ■ 1321577B
Di = 90, L = 10000, black, APK	 ■ 1321719C
Di = 90, L = 10000, grey, PAPK	 ■ 1321731C
Di = 90, L = 2000, black, APK	 ■ 1321578C
Di = 90, L = 2000, grey, PAPK	 ■ 1321506B
Di = 90, L = 25000, black, APK	 ■ 1311894C
Di = 90, L = 25000, grey, PAPK	 ■ 1311902C
Di = 90, L = 5000, black, APK	 ■ 1321579C
Di = 90, L = 5000, grey, PAPK	 ■ 1321508A

Hose specification:

AA: multi-layer aluminium

APK: Aluminium, Paper, Plastic – black, with white Webasto logo

PAK: Paper, Aluminium, Plastic – black, with white Webasto logo

PAPK: Paper, Aluminium, Plastic – grey, with red and blue Webasto logo, extra strong 4 layer design

		Air Top 2000 STC	Air Top Evo 40/55	Dual Top ST	Order number
	Di = 80.5, Da = 79, L = 115, steel, corrosion-resistant, 90°		•	-	1319272A
	Insulated hose				
	L = 12000, PAK		•		12215154
	Di = 80 Di = 90				1321515A 1321517A
Di					1321317A
X.	Adapter for heater connection				
D1i D2a	D1i =90, D2a = 80, L = 40, plastic		-	•	1320186A
	Adapter for heater connection				
D1i L	D1i =75, D2a = 60, L = 40, plastic				1321005A
	Adapter ring				
	Di = 55, Da = 60, aluminium Di = 70, Da = 80, W = 17, plastic, for outlet 1319946A, black	•	•	•	1320224A 1320040A

		Air Top 2000 STC	Air Top Evo 40/55	Dual Top ST	Order number
	Double fitting				
	plastic, black				42404724
	D1a = 55, L = 55, for connecting flexible pipes	•	•	•	1319473A
	D1a = 60, L = 51, for connecting flexible pipes D1a = 80, L = 75, for connecting flexible pipes	•	•	•	1320469A 1319476A
D1a	D1a = 90, L = 73, for connecting flexible pipes D1a = 90, L = 51, for connecting flexible pipes			-	1319869A
Dia	DTa = 90, L = 31, for connecting flexible pipes	_	_	-	1313003A
	End cap				
	plastic, black			_	
	Da = 60	•	•	•	1320477A
	Da = 90		•	•	1319870A
	Reduction adapter				
D20	D1i =90, for connecting flexible pipes, plastic, black				
D2a	D2a = 60, L = 59	•	•	-	1320760A
D1i	D2a = 80, L = 50	•	•	_	1320925A
\	Reduction adapter				
	for connecting flexible pipes				
D1a	D1a = 60, D2a = 55, L = 35, plastic, black	•	•	•	1320127A
	D1a = 80, D2a = 55, L = 82, plastic, black	•	•	-	1319477A
	D1a = 80, D2a = 60, L = 190, steel, corrosion-resistant	•	•	•	1319312A
D2a L	D1a = 90, D2a = 80, L = 45, plastic, black	•	•	•	1320185A
	Elbow				
Da	Da = 90, plastic, black		•	•	1320706A

Hot Air System

Da	Hot air elbow 90°	Air Top 2000 STC	Air Top Evo 40/55	Dual Top ST	Order number
	Di = 60, Da = 60, plastic, black	•	•	-	1320124A
D1a D2a	Wall feed-through plastic, black D1a = 85, D2a = 55 D1a = 90, D2a = 60 D1a = 120, D2a = 90	•	•	•	1319417A 1320923A 1320924A
D1a D2a 72,5	Adapter wall socket L = 72.5, plastic, black D1a = 90, D2a = 55 D1a = 110, D2a = 80, can be combined with wall feed-through	-	-	•	1320063A 1319471A
D1a	Union nut L = 60, plastic, black D1a = 60, in combination with 60 mm air outlet D1a = 90, in combination with 90 mm air outlet	-	-	•	1320922A 1320468A
D1a D1a	Junction fitting 45° D1a = 55, D2a = 55, L = 137, plastic, black D1a = 60, D2a = 60, L = 145, plastic, black D1a = 60, D2a = 60, L = 146, plastic, black D1a = 80, D2a = 55, L = 151, plastic, black D1a = 80, D2a = 80, L = 186, plastic, black D1a = 80, D2a = 80, L = 370, steel, corrosion-resistant D1a = 90, D2a = 60, L = 146, plastic, black D1a = 90, D2a = 60, L = 185, plastic, black	-			1321019A 1320472A 1319812A 1319479A 1319478A 1319315A 1320707A

 $\mathsf{0}$

Order number L = 110, plastic, black Da = 60 1320474A 1320473A Di = 60, black Da = 90, L = 140, plastic, in combination with 60 mm air outlet, 1320475A $\mbox{Da}=60,\,\mbox{L}=100,\,\mbox{plastic,}$ in combination with 60 mm air outlet, with thread 1320476A plastic, black Da = 55, with remote control flap valve 1319224A 1320352A Da = 80, with remote control flap valve 1319214A 1320926A Da = 55 1319416A Da = 80 1319212A plastic, black

Da = 60

Da = 90

Hot Air System

	Air outlet 45° rotatable	Air Top 2000 STC	Air Top Evo 40/55	Dual Top ST	Order number
D2a 🏲	plastic, black				
	D1a = 80, D2a = 55	•	•	•	1320753A
D2a	D1a = 80, D2a = 60	•	•	•	1320471A
D1a T	D1a = 90, D2a = 80	-	•	•	1320375A
^	Air outlet				
D1a	D2a = 100, L = 63, black, plastic, lockable, with wall feed through, use for secondary flow only				
	D1a = 55	•	•	•	1320812A
D2a	D1a = 70	•	•	•	1319946A
Dan	Air outlet				
D2a	L = 65, plastic, insert grid, straight, rotating, 90°, black				
90° D1a	D1a = 55, D2a = 87	•	-	•	101625
90	D1a = 80, D2a = 110	•	•	•	1322710A
Δ.	Air outlet				
DIA	plastic, through flow with bushing, 45°				
	D1a = 60, D2a = 85, L = 31.5, black	•	•	•	1320204A
	D1a = 60, D2a = 85, white	•	•	٠	1320205A
023	D1a = 60, D2a = 85, brown	•	•	•	1320761A
	D1a = 60, D2a = 85, grey	•	•	-	1320933A
~~	D1a = 90, D2a = 115, grey	•	•	-	1320354A
	D1a = 90, D2a = 115, black	•	•	-	1320709A
	D1a = 90, D2a = 115, white	•	_	•	1320710A
A .	Air outlet				
Dia	lockable, with wall feed through		_	_	422222
	D1a = 60, D2a = 85, black, plastic	•	•	•	1320206A
	D1a = 60, D2a = 85, white, plastic	•	•	•	1320207A
022	D1a = 60, D2a = 85, brown D1a = 60, D2a = 85, grey, plastic	-			1320208A 1320937A
· a	D1a = 60, D2a = 85, grey, plastic D1a = 90, D2a = 115, black, plastic	-	•	-	1320937A 1320355A
	D1a = 90, D2a = 115, White, plastic	-			1320713A
	D1a = 90, D2a = 115, writte, plastic D1a = 90, D2a = 115, grey, plastic	-	•	-	1320713A 1320714A
	014 = 30, 024 = 113, giey, plastic				132U/14A

62 63

1320814A

1320470A

	Air outlet	Air Top 2000 STC	Air Top Evo 40/55	Dual Top ST	Order number
022	plastic, 90°, with wall feed through D1a = 60, D2a = 85, black D1a = 60, D2a = 85, white D1a = 60, D2a = 85, grey D1a = 90, D2a = 115, white D1a = 90, D2a = 115, grey D1a = 60, D2a = 85, brown	•	•	•	1320934A 1320935A 1320936A 1320711A 1320712A 1320762A
D1a D2a 49	D1a = 90, D2a = 115, black Air outlet D1a = 60, D2a = 92, black, plastic, rotatable, with ball-shape outlet, black	-	-	-	1320932A 1322405A
D2a\ 45° D1a	Air outlet L = 65, plastic, rotatable, black D1a = 55, D2a = 90, 45° D1a = 80, D2a = 110	•	-	-	107836 107984
45° L					
45° L D2a D1a	Air outlet D1a = 90, D2a = 120, L1 =65, L2 =108, drilling diameter = 95 mm, plastic, through flow with bushing, 45°, black		•	•	1320956A

Hot Air System

		Air Top 2000 STC	Air Top Evo 40/55	Dual Top ST	Order number
180 10 66 Da	Demist nozzle Da = 55, steel, corrosion-resistant	-	-	_	1319470A
	Protective screen for intake and outlet openings of heater, plastic, black Di = 60 Di = 90	•		•	1320163A 1310581A
	Protective screen Di = 60, for flex tube intake, rubber	-	-	•	1320173A
170	Louvre plate L = 190, H = 170, aluminium, for air intake only	•	-	•	1319269A
Di 640	Air ducting silencer Di = 90, L = 640, aluminium / plastic	-	-	-	1321734A

		Air Top 2000 STC	Air Top Evo 40/55	Dual Top ST	Order number
Di 317	Air ducting silencer Di = 90, Da = 122, L = 317, plastic, black		-	•	1320996A
6,5 57	Console		•	•	1321044A
	Control cable with grip and outer sleeve, for Y-pieces L = 850 L = 1500	•	•	•	1320785A 1320786A
	Control device for distributor L = 2000, for Y-pieces, with control butterfly valve	•	•	•	1319868A
	Clamp For bowden cable 1320785A and 1320786A	•	•	•	1319688A

Water System

		Dual Top ST	Order number
	Connector		
	Di = 10, brass-barb-connector, 2 pieces	•	9022380A
-	Connector		
	pipe connector 15 mm to 10 mm, 2 pieces	•	9022381A

Please refer to our separate heating product catalog for our full range of accessories (see also page 9).

Mounting Parts

		Air Top 2000 STC	Air Top Evo 40/55	Thermo Top Evo	Thermo Pro 50 Eco	Thermo Pro 90	Dual Top ST	Order number
	Installation box steel, with mounting parts		•					9016392B
	Installation box steel, with mounting parts	•						1311609B
	Heater bracket L1 =157, L2 =112, W = 130, stainless steel 3 mm, suitable for various installation options	-	•					1319936A
Di ₁ Di ₂	Fuel pump holder D1i =35, D2i =6.5, rubber, 3 pieces, black	•	•	-	•	•		1320193A
	Kit Dual Top inside application						•	9021728A

Mounting Parts

Sealing for inside application	Air Top 2000 STC	Air Top Evo 40/55	Thermo Top Evo	Thermo Pro 50 Eco	Thermo Pro 90	Dual Top ST	Order number
						•	1320726A
Dual Top basic application L-brackets and mounting parts						•	9021708A

Please refer to our separate heating product catalog for our full range of accessories (see also page 9).

Electrical Accessories

	Air Top 2000 STC	Air Top Evo 40/55	Thermo Top Evo	Thermo Pro 50 Eco	Thermo Pro 90	Thermo Top Pro 120/150	Dual Top ST	Order number
Wiring harness adapter kit L = 3000, for Dual Top RHA to Dual Top Evo, for connection of old to new wiring harness							•	1320837A
Extension cable control panel Dual Top ST 6 L = 3000 L = 7000							•	9021976A 9023271A
Extension cable control panel Dual Top ST 8 L = 3000							•	9021975A
Expansion kit 4-pole standard plug for extension cable 4 pin, for control panel, e.g. MultiControl L = 1800 L = 3000	•	•	•	•	•	•	•	1319724A 9031988A
Extension wiring harness DP40/42 for fuel pump DP 40/42 L = 3000 L = 7000 L = 5000	•	•	•		•		•	1319526A 1319527A 1321836A
Temperature sensor RVM L = 2500 L = 5000 L = 2500 L = 3000 L = 3000	-	•					•	9037591A 9037593A 9030881A 9030882A 9030883A

Maintenance and Diagnostics

		Order number
	Adapter cable, PC diagnosis	
	for diagnosis via 4-pin control connector, also for upgrade kit	1319503A
	Adapter cable, PC diagnosis	
	for Thermo Top C, Thermo Top 98, Air Top 2000, Air Top 2000 S, Air Top	1319943A
	2000 ST	
	Adapter cable, PC diagnosis	
	for Air Top 2000 ST, Air Top 3500 ST, Air Top 5000 ST	1319940A
-	PC diagnosis kit	
	for Webasto heating devices, USB port, for Windows operating system	1320920A

Please refer to our separate heating product catalog for our full range of accessories (see also page 9).



Hybrid and Gas only Solutions

Gas only Solutions	76
Hybrid Solutions	77

Hybrid and Gas only Solutions

With the innovative Products by Webasto



77

Gas only Solutions

Advantages and Specifications

Heat Air

Webasto and Whale worked togheter to develop a gas Air heater which is very silent, compact, leightweight and offers almost the same dimensions than the Webasto Air Top Evo.

Gas Electric or Heat Air 4 G/5 GT + Heat Air 5 GTE/6 GTE



The advantages of the Heat Air:

- Compact, space saving heating solution with narrow rotatable design
- Installed underfloor, maximizing valuable living and storage space
- Interchangeability with the Webasto Air Top Evo
- Suitable for caravans, motorhomes and camper vans
- Available as Gas only or Gas Electric version

Order numbers Heat Air:*

WHSETSL3511A

Heat Air 3 GT (gas only)

WHSETSL5511A

Heat Air 4 G (gas only)

WHSETSL6511A

Heat Air 5 GT (gas only)

WHSETSL5512A

Heat Air 5 GTE (gas electric)

WHSETSL7512A

Heat Air 6 GTE (gas electric)

* Incl. installation material and digital control panel

Technical specifications

	Gas + electric solution New				
	Heat Air 3 GT + Expanse	Heat Air 4 G + Expanse	Heat Air 5 GT + Expanse	Heat Air 5 GTE + Expanse	Heat Air 6 GTE + Expanse
Heating power (kW)					
Cabin air heater Gas	1.4, 3.3	1.4, 2.8, 4.1	1.6, 4.0, 5.0	1.4, 2.8, 4.1	1.6, 4.0, 5.0
Cabin air heater Electric	_	_	_	0.75, 1.50, 3.00	0.75, 1.50, 3.00
Cabin air heater Combined	_	_	_	4.3	5.5
Water heater	1.35	1.35	1.35	1.35	1.35
Gas only (kW)	1.35	1.35	1.35	1.35	1.35
Gas electric (kW)	0.75/1.5	0.75/1.5	0.75/1.5	0.75/1.5	0.75/1.5
Gas consumption (g/h)					
Cabin air heater	109, 239	109, 233, 342	131, 342, 436	109, 233, 342	131, 342, 436
Water heater	98	98	98	98	98
Rated voltage (V)	12 DC	12 DC	12 DC	12 DC/230 AC	12 DC/230 AC
Rated power consumption					
Cabin air heater (A)	0.6 – 2.5	0.6 – 3.3	0.6 - 6.5	0.6 – 3.3	0.6 - 6.5
Cabin air heater (W)				3.3, 6.6, 13.0	3.3, 6.6, 13.0
Water heater (A)	max. 0.48	max. 0.48	max. 0.48	max. 0.48	max. 0.48
Air flow (m³/ h)	150	140	220	220	220
Water capacity (I)	8	8	8	8	8
Approximate water heat up	26	26	26	26	26
times (15 to 70 °C) (min.)					
Dimensions L x W x H (mm)					
Cabin air heater	469 x 165 x 175	469 x 165 x 175	469 x 165 x 175	559 x 165 x 175	559 x 165 x 175
Water heater	522 x 262 x 229	522 x 262 x 229	522 x 262 x 229	522 x 262 x 229	522 x 262 x 229
Weight (kg)					<u> </u>
Cabin air heater	5.9	5.5	5.9	8.7	8.7
Water heater	4.0 – 4.5	4.0 – 4.5	4.0 – 4.5	4.0 – 4.5	4.0 – 4.5

Hybrid Solutions

Hybrid 5 and Hybrid 7

Two smart solutions

Choose between our Hybrid 5 and Hybrid 7:

- Hybrid 5: heat output 4 kW (Air Top Evo 40) + 1.35 kW (Expanse water heater)
- Hybrid 7: heat output 5.5 kW (Air Top Evo 55) + 1.35 kW (Expanse water heater)
- Both Hybrid 5 and Hybrid 7 can be combined with an additional electrical heater for water heating: Hybrid 5 E and Hybrid 7 E

Order numbers 9029235C

Air Top Evo 40 D 12 V RV Standard **9029236D**

Air Top Evo 40 D 12 V RV Comfort



Air Top Evo 40 Air Top Evo 55



Expanse water heater

Order numbers 9029244C

Air Top Evo 55 D 12 V RV Standard

9029245D

Air Top Evo 55 D 12 V RV Comfort

Order numbers Expanse:* WHSETWL8201A

Expanse Gas water heater onboard

WHSETWL8211A

Expanse Gas water heater underfloor

WHSETWL8202A**

Expanse Gas Elec water heater onboard

WHSETWL8212A**

Expanse Gas Elec water heater underfloor

- * Incl. installation material and
- digital control panel
 ** KTW approval pending

Technical specifications

	Air Top (Diesel) + Whale Expanse gas only water heater		Air Top (Diesel) - gas electric v	- Whale Expanse water heater
	Hybrid 5	Hybrid 5 E New	Hybrid 7	Hybrid 7 E New
Heating power (kW)				
Cabin air heater	1.5 – 4	1.5 – 4	1.5 – 5.5	1.5 – 5.5
Water heater	1.35	1.35	1.35	1.35
Gas (kW)	1.35	1.35	1.35	1.35
Electric (kW)	-	0.75/1.5	-	0.75/1.5
Diesel consumption (I/h)	0.18 – 0.49	0.18 – 0.49	0.18 – 0.67	0.18 – 0.67
Gas consumption (g/h)	98	98	98	98
Rated voltage (V)	12	12	12	12
Rated power consumption				
Cabin air heater (W)	15 – 55	15 – 55	15 – 130	15 – 130
Water heater (A)	max. 0.48	max. 0.48	max. 0.48	max. 0.48
Air flow (m³/h)	140	140	220	220
Water capacity (I)	8	8	8	8
Approximate water heat up	26	26	26	26
times (15 to 70 °C) (min.)				
Dimensions L x W x H (mm)				
Cabin air heater	423 x 148 x 162	423 x 148 x 162	423 x 148 x 162	423 x 148 x 162
Water heater	522 x 262 x 180	522 x 262 x 180	522 x 262 x 180	522 x 262 x 180
Weight (kg)				
Cabin air heater	5.9	5.9	5.9	5.9
Water heater	4.0 – 4.5	4.0 – 4.5	4.0 – 4.5	4.0 – 4.5

Please refer to the Whale catalog for a full range of accessories.



Cooling Solutions

Cool Top Trail Air-Conditioner	80
BlueCool Drive 40	84
Compressor Refrigeration for RV	86
sotherm Energy Saving Technology	90
Cruise Elegance Refrigerators	92
Drawer Refrigerators & Cooling Boxes	99
Special Refrigeration Projects	106

Rooftop Air-Conditioning Systems

Cool Top Trail 20/24



An ideal climate with rooftop air-conditioning

The smallest models of the Cool Top Trail family are suitable for use in parked motorhomes and caravans of up to 8 m length. With their generously sized heat exchangers they have a high efficiency and high performance. Their reliability and high cooling capacity has already been proven in very hot Australian summers with up to 50 °C outside temperatures. The units come with heat pump function as a standard which is also very powerful, working in cold outside temperatures of as low as -5 °C. Very low noise levels allow you to rest and relax inside the vehicle and do not disturb your neighbors in the RV campsite. The use of high-quality components ensures a long lifetime with a minimum expenditure on maintenance. Made from UV stabilized polypropylene, the housing of the units is robust but still lightweight. The units can be operated with an easy to handle remote control which allows the user to access all air conditioner functions from the comfort of the dining area, seat or bed. Besides cooling and heating the units include various extra features such as dehumidification, timer and sleep function. Cool Top Trail air conditioners are delivered with a mounting frame for roof openings of 400 x 400 mm. For the use in smaller cut-outs of 360 x 360 mm an alternative adaptor frame is available as accessory.



Control element

Comfortable adjustment via remote control

The advantages of the Cool Top Trail 20/24

- Powerful units with high cooling and heating capacity
- Robust, lightweight and low noise
- Wide operating range from -5 to 50°C
- Low profile and compact design
- Easy installation



Technical specifications

	Cool Top Trail 20	Cool Top Trail 24
Cooling capacity (W)	2,000	2,400
Heating capacity (W)	2,000	2,400
Rated voltage/frequency (V)/(Hz)	230~/50	230~/50
Rated current (cooling mode)	3.0	4.2
Rated current (heating mode)	2.6	3.8
Operating temperature range (°C)	-5 to 50	-5 to 50
Current draw start max. peak (A)	20.6	26.9
Current draw RMS40* (A)	13.8	17.7
Current draw RMS300** (A)	9.7	10.5
Roof thickness (mm)	25 to 85	25 to 85
Roof cut-out (mm)	400 x 400 (360 x 360 with optional adaptor frame)	400 x 400 (360 x 360 with optional adaptor frame)
Dimensions outdoor unit (mm)	1,002 x 566 x 215	1,002 x 566 x 215
Dimensions inner unit (mm)	557 x 536 x 43	557 x 536 x 43
Weight total (kg)	30.8	31.8

^{*} Starting amperage RMS (Root Mean Square) for first 40 ms

Scopes of delivery



Cool Top Trail 20/24

Out	door unit
Indo	por unit
Ada	ptor frame 400 x 400 mm
Rem	note control
Inst	allation material

Order number

2

3

Cool Top Trail 20 Outdoor Unit Cool Top Trail 24 Outdoor Unit Cool Top Trail 20/24 Indoor Unit 400 x 400 mm HGN47480001 HGN47280003

HGN47290004

Accessories (optional)

For the installation of the air conditioner when rooftop cut-out is 36 x 36 cm.

Adaptor frame 36 x 36 cm

HGN36100007

Electrical power supply

For the connection to the vehicle's 230 V system the installer will have to provide a circuit breaker and possibly a residual current device as well as a power supply cable.





 $\mathbf{0}$

^{**} Starting amperage RMS (Root Mean Square) for first 300 ms

Rooftop Air-Conditioning Systems

Cool Top Trail 34



Powerful rooftop air-conditioning

This powerful model of the Cool Top Trail family is suitable for use in parked motorhomes and caravans of over 8 m length. With its generously sized heat exchangers it has a high efficiency and high performance. Its reliability and high cooling capacity has already been proven in very hot Australian summers with up to 50 °C outside temperatures. The unit comes with heat pump function as a standard which is also very powerful, working in cold outside temperatures of as low as -5 °C. Very low noise levels allow you to rest and relax inside the vehicle and do not disturb your neighbors in the RV campsite. The use of high-quality components ensures a long lifetime with a minimum expenditure on maintenance. Made from UV stabilized polypropylene, the housing of the unit is robust but still lightweight. The unit can be operated with an easy to handle remote control which allows the user to access all air conditioner functions from the comfort of the dining area, seat or bed. Besides cooling and heating the unit includes various extra features such as dehumidification, timer and sleep function. Cool Top Trail air conditioners are delivered with a mounting frame for roof openings of 400 x 400 mm. For the use in smaller cut-outs of 360 x 360 mm an alternative adaptor frame is available as accessory.

The advantages of the **Cool Top Trail 34**

- Powerful rooftop air conditioner with highest cooling and heating capacity in the range
- Robust, lightweight and low noise
- Wide operating range from -5 to 50°C
- Low profile and compact design
- Easy installation





Control element

Comfortable adjustment via remote control

Technical specifications

	Cool Top Trail 34
Cooling capacity (W)	3,400
Heating capacity (W)	3,000
Nominal voltage/frequency (V)/(Hz)	230~/50
Rated current (cooling mode)	5.8
Rated current (heating mode)	5.4
Operating temperature range (°C)	-5 to 50
Current draw start max. peak (A)	32.1
Current draw RMS40* (A)	24.2
Current draw RMS300** (A)	13.7
Roof thickness (mm)	25 to 70
Roof cut-out (mm)	400 x 400 (360 x 360 with optional adaptor frame)
Dimensions outdoor unit (mm)	1,122 x 850 x 223
Dimensions inner unit (mm)	575 x 556 x 49
Weight total (kg)	48

^{*} Starting amperage RMS (Root Mean Square) for first 40 ms

Scopes of delivery



Cool Top Trail 34

Outdoor unit

Indoor unit

Adaptor frame 400 x 400 mm

Remote control

Order number

3

DCool Top Trail 34 Outdoor Unit Cool Top Trail 34 Indoor Unit 400 x 400 mm

HGN47080009

HGN47090009

Accessories (optional)

For the installation of the air conditioner when rooftop cut-out is 36 x 36 cm.

Adaptor frame 36 x 36 cm

HGN36100007

Electrical power supply

For the connection to the vehicle's 230 V system the installer will have to provide a circuit breaker and possibly a residual current device as well as a power supply cable.





^{**} Starting amperage RMS (Root Mean Square) for first 300 ms

Auxiliary Air-Conditioner for Motorhomes

BlueCool Drive 40



BlueCool Drive 40 – Auxiliary air-conditioner for motorhomes

The BlueCool Drive 40 system was developed specifically for air-conditioning the motorhome's living space while driving. The air-conditioner impresses with 4 kW cooling capacity and is thus one of the most powerful of its kind on the market. The system utilizes partially existing components of the vehicle's own air-conditioning system and is integrated into the refrigerant circuit of this system.

Uniform cooling of the entire interior space

The use of the vehicle's own air-conditioner and the BlueCool Drive results in the creation of a total cooling system that enables uniform cooling of the entire interior space of the vehicle.

The advantages of the BlueCool Drive 40

- High cooling capacity of up to 4.0 kW
- High-quality and reliable components from automotive serial production
- Low maintenance costs
- Compact construction of the evaporator
- Low system weight of less than 7 kg
- Simple performance adjustment via a 3-level blower switch
- Comprehensive scope of delivery



Technical specifications

	BlueCool Drive 40
Max. Cooling capacity (kW)	4.0
Rated voltage (V)	12
Current consumption at 12 V at blower levels 1/2/3 (A)	3.9/4.8/6.6
Electrical power consumption at 12 V at blower levels 1/2/3 (W)	46/57/79
Air flow (m³/h)	450
Dimensions evaporator L x W x H (mm)	390 x 235 x 125
Weight (kg)	6.6
Refrigerant	R134a

Scopes of delivery



BlueCool Drive 40

Evaporator

Refrigerant lines including the connection fittings and insulation

Condensation drain line

Adapter for the vehicle's own air-conditioning system

Blower speed selector along with the connection terminal and installation instructions for the designated vehicle type

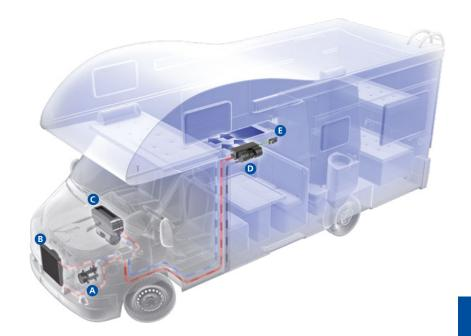
Order number

BlueCool Drive 40

Extension Kit Fiat Ducato Extension Kit Ford Transit

621ZS98400B 6234448A

The Blue Cool Drive can be installed in all chassis which are equipped with an own air conditioning sytem. The system is not suitable for use with refrigerant type R1234yf.



How the air-conditioning system functions:

- The air-conditioning system is operated via the running vehicle engine.
- The refrigerant is compressed in the compressor ② and thereby heated to a high temperature.
- Now under high pressure, the refrigerant is conveyed to the condenser ⑤, where it is cooled down and liquefied. In so doing, it gives off heat to the surrounding air.
- Part of the refrigerant is now supplied to the vehicle's own evaporator **③** which also cools the driver's cab.
- The other part of the refrigerant is conveyed to the newly installed evaporator where the refrigerant evaporates, thereby absorbing heat. This heat is withdrawn from the induced air of the cabin, so that cooled air is blown into the living space of the vehicle.
- The passengers in the living space can now set their own climate comfort via the control element ⑤ in which they can choose from blower levels 0, 1, 2 or 3.

Please refer to our separate accessories catalog for our full range of extension kits and chassis.



Compressor Refrigeration for RV



Why compressor fridges for RV?

- Nowadays, people want comfort like at home, to enjoy any type of food, cold drinks, ice cream... whatever the ambient temperature is. Only compressor technology can guarantee 100% fulfillment of these expectations, especially in summer (>32 °C).
- Technology of DC compressors has improved a lot in the past 10 years and offers now very silent, low consumption, high performing compressors for mobile applications.
- Compressor refrigeration is far more energy efficient (>A+) than absorption fridges (most rated energy class F or worse).
- With the convenient automatic AC/DC switch capability, you no longer have any inconveniences as compared to absorption fridges, which especially in caravans is a great advantage.

Isotherm: A long history of quality in mobile compressor refrigeration

The international strong reputation of the Isotherm brand comes from the excellence of its products, well renowned for their quality, nice design and power consumption efficiency.

Brand of choice in the marine industry for many years, we are now bringing new products and innovations to the recreational vehicle world.

Only a short selection of fridges is presented in this catalog, but Isotherm also offers a very wide range of standard fridges, drawer fridges, cooling boxes and other refrigeration products. Isotherm is very well known for its capability to develop rapidly special products on customer-specific requirements.

Benefits for RV manufacturers:

- Weight saving application (ex: up to 17 kg vs a 140 liter absorption fridge)
- Space saving application: >10% smaller vs absorption fridge
- High flexibility in locating the unit in vehicle layouts
- Easy "plug and play" installation
- Opportunity to create new designs

Benefits for RV owners:

- High performing fridge/ freezer like at home, in all ambient temperatures
- Maintenance-free product
- Low operating costs
- More refrigerated volume in less space
- Quiet operation thanks to secop/danfoss DC compressors

Compressor Technology

Powerful Refrigeration



Compressor cooling is power cooling. Its performance almost totally eclipses that of absorber cooling systems. In the household sector, where attention is focused on performance, energy efficiency and durability, the compressor technology has been the standard for decades.





Freeline 115 Elegance

Why compressor fridges for motorhomes and caravans?

Nowadays, people want comfort like at home, to enjoy any type of food, cold drinks, ice cream... whatever the ambient temperature is.

Only compressor technology can guarantee 100% fulfillment of these expectations, especially in summer (>32 °C).

The technology of DC compressors has improved a lot in the past 10 years and offers now very silent, low-consumption, high-performance compressors for mobile applications.

Compressor refrigeration is far more energy efficient (>A+) than absorption fridges (most rated energy class F or worse).

With the convenient automatic AC/DC switching capability, you no longer have any inconveniences as compared to absorption fridges, which especially in caravans is a great advantage.

The advantages of compressor cooling at a glance:

- Improved cooling performance even at high ambient temperatures
- Exceedingly rapid cool-down
- Very compact and quiet compressor
- Large refrigerator volume with the same dimensions
- DC and AC/DC mode
- High efficency
- Low weight

Product highlights

- Powerful refrigeration and freezing capacity even in great heat
- Very short cool-down, pre-freezing before the journey is no longer required
- Convincing energy efficiency: A+/A++
- More storage space with the same dimensions as absorber refrigerators
- Low weight
- Elegant design versatile personalization capacity (door front, door handles, etc.)

Vent lock system





With a simple slide of the invisible mechanism, CRUISE Elegance fridges can be switched to ventilation status. The door is kept open while the fridge is out of operation.

Easy fit installation solution





The installation system allows an easy fixing of the cabinet directly from the interior of the fridge. An external flange is not necessary for the installation. An innovative internal bushing structure prevents the crushing of the insulated side wall.



Experts' tip

Gone are the days when food had to be deep frozen before a journey! Compressor refrigerators immediately provide 100% cooling capacity – and that in a top energy efficiency class.

Cooling Technology

Isotherm Intelligent Temperature Control



The ITC Digital Display clearly shows, controls and regulates temperature in a refrigerated compartment from the exterior of a fridge/freezer cabinet. It is dedicated to people who desire a nice-looking interface and a refined product interaction, as well as reduce on board power consumption. Thanks to the presence of an air sensor in the cabinet, the electronic control unit detects the actual air temperature and processes that in combination with the user selected settings, in order to define the compressor operation. Remote product interaction is extremely easy and accurate since data readings appear on the display, like temperature set or detected, selection of energy saving operations, compressor's operation mode settings, (ITC, Eco and Overcooling mode) and choice of 3 battery protection levels. Product integration is simple, allowing a recess flush installation as well as wall mount.



The benefits at a glance:

- Available as retrofit kit or originally fitted on the fridge
- Up to 25 % energy savings due to a more efficient use of the compressor
- Up to 40 % savings with combined effects of stored cooling energy in food and drinks
- Quick cooling in boost mode
- Soft start to avoid starting peaks
- Eco mode
- Easy to set battery protection directly on the display

Cooling Technology

Smart Energy Control



With Isotherm Smart Energy Control, Webasto offers the very unique opportunity to dramatically reduce on board power consumption for refrigeration appliances. When the battery is charged by the alternator (vehicle motor) or by an external 230 V power supply the voltage rises. This generates an electric energy surplus which is used by the electronic board to make the compressor run at max RPM. As a result the temperature inside the refrigerator decreases, cooling down the food and drinks inside, and making them work as cold storage units. As the temperature decreases the compressor will gradually reduce the RPM.

Once either the set temperature or the min. temperature (1°C) is reached, the compressor will keep this temperature level by running at minimum speed with extremely low power consumption.

Isotherm Smart Energy Control – easy to refit
The kit can be easily retrofitted to upgrade the
energy saving capabilities of your existing Isotherm
refrigeration product. The new Cruise Elegance
line provides a preformed location in the cabinet
for the temperature sensor.

Order number	Description
SED00033AA	Smart Energy Control Kit (potentiometer,
	temperature sensor & SEC module)



Dedicated air sensor continuously measures the cabinet air temperature



Potentiometer activates the Isotherm Smart Energy Control mode



Processor-based module is connected to the Danfoss/Secop 12/24 V DC compressor

Multiple benefits from a simple kit:

- Up to 35 % energy savings due to a more efficient use of the compressor
- Up to 50 % savings with combined effects of stored cooling energy in food and drinks
- No need for eutectic plates/special storage devices
- Easy to retrofit
- Quick cooling in boost mode

Freeline Elegance Fridges

Freeline 115 Elegance

The Isotherm Freeline 115 Elegance represents an evolution of the Elegance line, created especially for the recreational vehicle market with efficiency and performance in mind. Characterized by supreme insulation and smart energy usage, the Freeline 115 reaches noticeable electrical efficiency. A spacious cabinet – comprised of a 83 liter fridge and a 32 liter freezer – makes for the optimal usage of space inside the vehicle and allows for perfect travel comfort.

Energy saving – Best in class.







Isotherm Freeline 115			
	static	ventilated	
Gross Volume (I)/Freezer (I)	115	115/32	
Dimensions H x W x D	797 x 525 ²⁾ x 495	801 x 525 ²⁾ x 520	
(+ door) (mm)	Door's depth	Door's depth	
	(to be added) (+ 50)	(to be added) (+ 50)	
Weight (kg)	29		
Power consumption (Wh/24 h)	3631)	2671)	

Order number	Description
F115RSAAS11211AARV	115 I fridge, silver DC 12 V/24 V, right hinged, static condenser
F115RSAAS11111AARV	115 I fridge, silver DC 12 V/24 V, right hinged, ventilated condenser
F115RSAAS71112AARV	115 I fridge, silver DC 12 V/24 V incl. AC 115 V/230 V kit right hinged, ventilated condenser

Designed to set new standards in the recreational vehicle market:

- Low power consumption
- Full width freezer design
- Elegance line features like easy fix, vent-lock system, custom panel options
- Modern, flush mounted control panel incl.
 LED light and blinking codes for failure display
- ECO function to store "cooling energy" when surplus of power is available
- Optimal usage of space

Freeline Elegance Fridges

Freeline Slim 140

The Freeline Slim 140 fridge is particularly designed for the van market. With its tall but slim dimensions it is particularly suitable for compact vehicles which still need a comfortable fridge volume. Its excellent insulation ensures very low energy consumption to save batteries. Clever control features like "Silent Night" and "SMART" provide higher comfort on demand. The CI bus interface allows to integrate the fridge into a central monitoring system. A powerful 141 liter compressor refrigerator.

The New Freeline Slim 140





Freeline Slim 140	
Gross Volume (I)/Freezer (I)	141/17
Dimensions H x W x D (mm)	1452 x 418 x 490
Weight (kg)	38
Power consumption (Wh/24 h)	450 ¹⁾

Order number	Description
IRF140RGABB11211AA	Refrigerator Freeline Slim 140
III ITVIIGADD I IZI IAA	12/24 V Static



A best in class fridge freezer combination for vans with spacious interior:

- Spacious 141 liter total volume
- Comfortable 17 liter freezer compartment
- Slim design and dimensions specially suitable for vans
- Very low electrical power consumption
- CI Bus ready
- Door panels easily exchangeable to customize fridge
- Comfort and power saving functions like "silent night" and "SMART"
- Environmentally friendly refrigerant gas with very low GWP of 3
- Modern, intuitive control panel incl. blinking codes for diagnosis

¹⁾ Power consumption in operation in 12 V with + 5 °C in the refrigeration space, ambient temperature + 25 °C (ISO 15502:2005 and EN 153:2006).
2) If the fridge front is flush integrated with the interior a minimum gap of 6 mm is needed between the door stop and the furniture.

¹⁾ Power consumption in operation in 12 V with + 5 °C in the refrigeration space, ambient temperature + 25 °C (ISO 15502:2005 and EN 153:2006). Consumption can be further optimized by the use of the SMART function.

620 x 477²⁾ x 500 (+50)

3681)

CRUISE Elegance Fridges

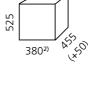
CRUISE EL 42, 49

The CR EL 42 is the smallest fridge of the CRUISE Elegance line. The fridge features a new inner lining with one adjustable shelf and two retainers inside the door, as well as a freezer compartment with a volume of 4 liters with magnetic steel evaporator door. The compressor, installed on the back of the cabinet, can be removed up to 1 mt. away.

> Isotherm CRUISE EL 42 Gross Volume (I)/Freezer (I)







Order number	Description
1	
Power consumption (Wh/24 h)	2851)
Weight (kg)	13.5
Dimensions H x W x D (+ door) (mm)	525 x 380 ²⁾ x 348 (+107) (+50) ^{3) 4) 5)}

42/4

Order Hulliber	Description
C042RSAAS11111AARV	42 I fridge, silver DC 12 V/24 V, right hinged
C042LSAAS11111AARV	Description: 42 l fridge, silver, DC 12 V/24 V, left hinged

The CR EL 49 features an inner lining with one adjustable shelf and two retainers inside the door, as well as a freezer compartment with a volume of 4 liters with magnetic steel evaporator door.







Isotherm CRUISE EL 49	
Gross Volume (I)/Freezer (I)	49/4
Dimensions H x W x D (+ door) (mm)	525 x 380 ²⁾ x 450 (+50)
Weight (kg)	16
Power consumption (Wh/24 h)	2651)

Order number	Description
C049RSAAS11111AARV	49 I fridge, silver DC 12 V/24 V, right hinged
C049LSAAS11111AARV	49 I fridge, silver DC 12 V/24 V, left hinged
C049RSAAS11151AARV	49 fridge, silver DC 12 V/24 V, right hinged, Smart Energy Control
C049RSAAS71112AARV	49 I fridge, silver DC 12V/24V incl. AC 115V/230V kit, right hinged

¹⁾ Power consumption can be reduced with Smart Energy Control dramatically. Power consumption in operation in 12 V with + 5 °C in the refrigeration space, ambient temperature + 25 °C (ISO 15502:2005 and EN 153:2006).

CRUISE Elegance Fridges

CRUISE EL 65, 85

The CR EL 65 fridge is based on the same inner lining as the CR 49 EL including one adjustable shelf and two retainers inside the door. It also features a freezer compartment with a volume of 4 liters. Magnetic stainless steel evaporator's door.





Isotherm CRUISE EL 65	
Gross Volume (I)/Freezer (I)	65/4
Dimensions H x W x D (+ door) (mm)	527 x 450 ²⁾ x 470 (+50)
Weight (kg)	17
Power consumption (Wh/24 h)	2751)



Order number	Description
C065RSAAS11111AARV	65 I fridge, silver DC 12 V/24 V, right hinged
C065LSAAS11111AARV	65 I fridge, silver DC 12 V/24 V, left hinged
C065RSAAS11151AARV	65 I fridge, silver DC 12 V/24 V, right hinged, Smart Energy Control
C065RSAAS71112AARV	65 I fridge, silver DC 12 V/24 V incl. AC 115V/230V kit, right hinged

The CR EL 85 provides the customer a 6 liter freezer compartment, two adjustable shelves and two retainers inside the door. It is ready for Isotherm Smart Energy Control, like all other CRUISE Elegance fridges. Magnetic stainless steel evaporator's door.





ISOUIEIIII CROISE EL 63	
Gross Volume (I)/Freezer (I)	
Dimensions H x W x D (+ door) (mm)	
Weight (kg)	
Power consumption (Wh/24 h)	

Isothorm CRITICE EL 9E

F	-
-	
-	
-	
-	

Order number	Description
C085RSAAS11111AARV	85 I fridge, silver DC 12 V/24 V, right hinged
C085LSAAS11111AARV	85 I fridge, silver DC 12 V/24 V, left hinged
C085RSAAS11151AARV	85 I fridge, silver DC 12 V/24 V, right hinged, Smart Energy Control
C085LSAAS11151AARV	85 I fridge, silver DC 12 V/24 V, left hinged, Smart Energy Control
C085RSAAS71112AARV	85 I fridge, silver DC 12 V/24 V incl. AC 115V/230V kit, right hinged

¹⁾ Power consumption can be reduced with Smart Energy Control dramatically. Power consumption in operation in 12 V with + 5 °C in the refrigeration space, ambient temperature + 25 °C (ISO 15502:2005 and EN 153:2006).

²⁾ If the fridge front is flush integrated with the interior a minimum gap of 6 mm is needed between the door stop and the furniture.

³⁾ Depth of cabinet 348 mm 4) Remote compressor +107 mm 5) Door thickness +50 mm

²⁾ If the fridge front is flush integrated with the interior a minimum gap of 6 mm is needed between the door stop and the furniture.

CRUISE Elegance Fridges

CRUISE EL 130

The CR EL 130 features a separated freezer compartment with a volume of 6 liters, two adjustable shelves and three retainers inside the door. It is equipped with a vegetable bin covered by two glass shelves. Magnetic stainless steel evaporator's door.

Isotherm CRUISE EL 130

Dimensions H x W x D (+ door) (mm)

Gross Volume (I)/Freezer (I)

Power consumption (Wh/24 h)

Weight (kg)







Order number	Description
C130RSAAS11111AARV	130 l fridge, silver DC 12 V/24 V, right hinged
IRC130LSAAS11111AA	130 I fridge, silver DC 12 V/24 V, left hinged
C130RSAAS11151AARV	130 I fridge, silver DC 12 V/24 V, right hinged, Smart Energy Control

130/6

25

746 x 528²⁾ x 505 (+ 50)

1) Power consumption can be reduced with Smart Energy Control dramatically. Power consumption in operation in 12 V with + 5 °C in the refrigeration space, ambient temperature + 25 °C (ISO 15502:2005 and EN 153:2006).

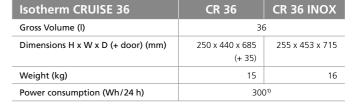
CRUISE Classic Fridges

CRUISE 36, 42

The CR 36 is a built-in drawer fridge with unique design. Due to its compact dimensions, the CR 36 can be installed where no other fridge might fit. The compressor can be removed up to 1.20 meter away. It comes with a door and mounting frame as standard.









INOX		
2		7
255		1/5
	453	1

Order number	Description
1036BA1G00000RV	36 I DRAWER, white, DC 12 V/24 V
1036BA1EK0000RV	36 I DRAWER INOX, stainless steel design, DC 12 V/24 V

The CR EL 42 is the smallest fridge of the CRUISE Elegance line. The fridge features a new inner lining with one adjustable shelf and two retainers inside the door, as well as a 4 liter freezer compartment with magnetic steel evaporator door. The compressor, installed on the back of the cabinet, can be removed up to 1 mt. away.







Description





42 l fridge, grey door panel, DC 12 V/24 V, right hinged



The CR 42 Inox Clean Touch is the stainless steel design version of the CR 42.

Isotherm CRUISE 42 INOX CLEAN TOUCH		
Gross Volume (I)/Freezer (I)	42/4	
Dimensions H x W x D (+ door) (mm)	525 x 400 x 500	
Weight (kg)	17	
Power consumption (Wh/24 h)	285 ¹⁾	

Order number	Description
C042RNEIT11111AARV	42 I fridge, INOX CLEAN TOUCH, stainless steel design, DC 12 V/24 V, right hinged with flush mounting frame

¹⁾ Power consumption in operation in 12 V with + 5 °C in the refrigeration space, ambient temperature + 25 °C (ISO 15502:2005 and EN 153:2006).

²⁾ If the fridge front is flush integrated with the interior a minimum gap of 6 mm is needed between the door stop and the furniture.

Drawer Fridges and Freezers

DRAWER 16, 30

The smallest and lightest drawer unit available on the market, unique with its user friendly digital interface. It is provided with rails and door in stainless steel, painted in silver colour. It can be used as a fridge or freezer (-6°C).





Isotherm DR 16	
Gross Volume (I)	16
Dimensions H x W x D (mm)	250 x 380 x 540
Weight (kg)	14
Power consumption (Wh/24 h)	160 ¹⁾

Order number	Description
D016DSAAS12111AARV	16 I fridge or freezer, stainless steel DC 12 V/24 V

The Drawer 30 is a drawer refrigerator with a user-friendly digital interface, specified for internal applications. It is available as black version with steel rails and black painted steel door. As stainless steel version it comes with AISI 304 stainless steel rails and stainless steel door, painted in silver colour Equipped with BD 1.4F Secop compressor, it requires minimum installation space.







Isotherm DR 30	
Gross Volume (I)	30
Dimensions H x W x D (mm)	260 x 440 x 700
Weight (kg)	18
Power consumption (Wh/24 h)	270 ¹⁾

Order number	Description
IRD030DBAAB12111AA	30 l fridge, black DC 12V/24 V
IRD030DSAAS12111AA	30 I fridge, stainless steel, DC 12 V/24 V
IRD030DWAAW12111AA	30 I fridge, white, DC 12V/24V

Drawer Fridges and Freezers

DRAWER 49, 55 frost-free

The DR 49 is a space-saving drawer unit with various front door options. The interior is designed to suit international cans and food packs with two robust drawers, conventional international sizes of integrated adjustable bars, freezer compartment (-6°C) and internal blue LED light.





Power consumption (Wh/24 h)	399"	
Order number	Description	
3049BA2C00000RV	49 I DRAWER INOX, stainless steel design, frost-free, DC 12 V/24 V	
3049BA2P00015RV	49 I DRAWER, door front for individual use	

Isotherm DR 49

Weight (kg)

3049BA7C00000RV

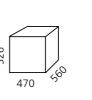
Gross Volume (I)/Freezer (I)

Dimensions H x W x D (mm)

Note: This drawer fridge is supplied with a 3-sided flush stainless steel mounting frame as standard.

The DR 55 drawer freezer combines innovative design with the most modern technology such as automatic defrost which allows having home comfort on board. The DR 55 F is equipped with an internal fan for temperature constant control and a sequence of 5 LED lights for blue internal light.





sotherm DR 55 rost-free	IN	XC	Without door panel
Gross Volume (I)	55		j
Dimensions H x W x D (mm)	526 x 470 x 560		525 x 455 x 570
Veight (kg)	28	26	25
ower consumption (Wh/24 h)	7401)		

INOX

520 x 400 x 510

26

49/6

3991)

of an own door panel, DC 12 V/24 V

49 | DRAWER INOX, stainless steel design DC 12 V/24 V incl. AC 115 V/230 V kit

520 x 385 x 515

Order number	Description
3055BH2P00015RV	55 I DRAWER, door front for individual use of an own door panel, frost-free, DC 12 V/24 V

Note: This drawer freezer is supplied with a 3-sided flush stainless steel mounting frame as standard.

¹⁾ Power consumption in operation in 12 V with + 5°C in the refrigeration space, ambient temperature + 25°C (ISO 15502:2005 and EN 153:2006). 2) 250 without rubber feet.

¹⁾ Power consumption in operation in 12 V with + 5°C in the refrigeration space, ambient temperature + 25°C (ISO 15502:2005 and EN 153:2006).

130/10

745 x 545 x 545

Drawer Fridges and Freezers

DRAWER 65, 85

The DR 65 is a space-saving, front-opened drawer. Its new design is based on the standard 65 liter refrigerator but with a pull-out drawer featuring an innovative interior concept with bins, bottle racks and a freezer compartment (-6°C). A sequence of 5 LED lights provides blue internal light. Available as stainless steel INOX version and also with additional frost free technology.









Isotherm DR 65	IN	OX	Without door panel
Gross Volume (I)	65		
Dimensions H x W x D (mm)	526	x 470 x 545	525 x 455 x 550
Frost-free version (mm)	526	x 470 x 560	525 x 455 x 570
Weight (kg)	30	28	27
Power consumption (Wh/24 h)	470		
Frost-free version	320¹)		O ¹⁾

Order number	Description
3065BG2C00000RV	65 I DRAWER INOX, stainless steel design, frost-free, DC 12 V/24 V
3065BA2C00000RV	65 I DRAWER, stainless steel, DC 12 V/24 V
3065BA7C00000RV	65 I DRAWER, stainless steel, DC 12 V/24 V incl. AC 115 V/230 V kit

Note: This drawer fridge is supplied with a 3-sided flush stainless steel mounting frame as standard

The DR 85 Inox is a drawer refrigerator in stainless steel design providing a gross internal volume of 85L. The main drawerdoor mechanism is the top quality Isotherm solution, capable to ensure safe and large storage for food and drinks. A bottle rack is provided on the main counter door. Two inner drawers are available to ensure the maximum usability as well as great storage, with the top one as freezer compartment (-6 °C).







9	4	-
b		
	3	

Isotherm DR 85 INOX	
Gross Volume (I)/Freezer (I)	85/9
Dimensions H x W x D (mm)	625 x 495 x 545
Weight (kg)	32
Power consumption (Wh/24 h)	3961)

Order number	Description
D085DNEIA11111AARV	85 I DRAWER INOX, stainless steel design, DC 12 V/24 V

Note: This drawer fridge is supplied with a 3-sided flush stainless steel mounting frame as standard.

Drawer Fridges and Freezers

DRAWER 130

The DR 130 Inox is a drawer refrigerator in stainless steel design providing a gross internal volume of 130L. The main drawer mechanism is the top quality Isotherm solution, capable to ensure safe and large storage for food and drinks. A bottle rack and a patented modular shelves disposal are provided on the main counter door. Two inner drawers are available to ensure the maximum usability as well as great storage, with the top one as freezer compartment (-6°C).





Power consumption (Wh/24 h)	4361)
Order number	Description
D130DNEIA11111AABV	130 I DRAWER INOY

stainless steel design, DC 12 V/24 V



Note: This drawer fridge is supplied with a 3-sided flush stainless steel mounting frame as standard.

Isotherm DR 130 INOX Gross Volume (I)/Freezer (I)

Dimensions H x W x D (mm)

Weight (kg)

¹⁾ Power consumption in operation in 12 V with + 5 °C in the refrigeration space, ambient temperature + 25 °C (ISO 15502:2005 and EN 153:2006).

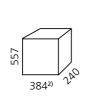
103

Cooling Boxes – For Installation

BI 16, 29 Dual, 30, 36

The BI 16 is a refrigerator box equipped with the space saving Secop BD Micro compressor solution. The upper lid with inner recess allows big bottles storage. Temperature range 0°C to +10°C. It combines great usability to high development standards, thanks to its easy to use digital display and to a splash proof IPX5 front protection.



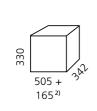


Isotherm BI 16	
Gross Volume (I)	16
Dimensions H x W x D (mm)	557 x 384 ²⁾ x 240
Weight (kg)	11.9
Power consumption (Wh/24 h)	165¹)

Order number	Description
B016TNAAB12111AARV	16 I cooling box, DC 12 V/24 V

The BI 29 is a refrigerator or freezer box with stainless steel inner lining and plastic bottom section. It offers a range of +10 °C to -12 °C. Equipped with roller slides (optional) the box can be used as a drawer. The compressor can be removed up to 1.1 meter away.



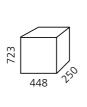


Isotherm BI 29 Dual	
Gross Volume (I)	29
Dimensions H x W x D (mm)	330 (+ 40mm for lid) x 342 x 505 +165 ²⁾
Weight (kg)	18
Power consumption (Wh/24 h)	2501)

Order number	Description
3029BB2D00000RV	29 I cooling box, white lid, stainless steel design inside, DC 12 V/24 V

The BI 30 is a top loading refrigerator box equipped with a digital display, an internal basket and an easy-fix system. Temperature range from 0° C to $+10^{\circ}$ C. It combines great usability to high development standards.



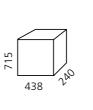


Isotherm BI 30	
Gross Volume (I)	30
Dimensions H x W x D (mm)	723 x 448 x 250
Weight (kg)	18
Power consumption (Wh/24 h)	265

Order number	Description
IRB030TNAAB12111AA	30 l cooling box, black door,
	DC 12 V/24 V

The BI 36 is a top loading refrigerator box equipped with the Secop BD35F 12/24V DC compressor. The product is meant to be integrated into customer's furniture and customized in finishing via the upper lid, granting safe hinging according to product application type and layout specifications. Set temperature range is from 0° C to $+10^{\circ}$ C.





otherm BI 36	
oss Volume (I)	36
mensions H x W x D (mm)	690 (+ 25mm for lid) x 438 x 240
eight (kg)	15.3

Order number	Description
IRB036TNACP12111AA	36 I cooling box, top to be finished by
	the upper lid DC 12 V/24 V

¹⁾ Power consumption in operation in 12 V with + 5 °C in the refrigeration space, ambient temperature + 25 °C (ISO 15502:2005 and EN 153:2006).

²⁾ Compressor dimensions

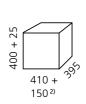
105

Cooling Boxes – For Installation

BI 40, 41 Dual

The BI 40 is a built-in refrigerator box. It is equipped with an L-shaped evaporator. The fan-cooled compressor is mounted on the side and can be removed up to 1.2 meter away.



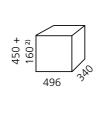


Isotherm BI 40	
Gross Volume (I)	40
Dimensions H x W x D (mm)	400 (+ 25mm for lid) x 395 x 410 + 150 ²⁾
Weight (kg)	16
Power consumption (Wh/24 h)	2701)

Order number	Description
3040BA2A00000RV	40 l cooling box, black lid, loose,
	DC 12 V/24 V

The BI 41 is a refrigerator or freezer box with stainless steel inner lining, plastic bottom section and a wire basket. It offers a range of $+10^{\circ}$ C to -10° C. The fan-cooled compressor is mounted on the bottom, or easily repositioned up to 1.5 meter away.





Isotherm BI 41 Dual	
Gross Volume (I)	41
Dimensions H x W x D (mm)	450 (+ 15mm for lid) + 160 ²⁾ x 496 x 340
Weight (kg)	19
Power consumption (Wh/24 h)	270 ¹⁾

Order number	Description
3041BA2A00000RV	41 I cooling box, white lid, loose,
	stainless steel design inside, DC 12 V/24 V

¹⁾ Power consumption in operation in 12 V with + 5 °C in the refrigeration space, ambient temperature + 25 °C (ISO 15502:2005 and EN 153:2006).

²⁾ Compressor dimensions

Special Refrigeration Projects



Isotherm compressor fridge solutions for RV manufacturers of any size

The brand Isotherm is well known in the worldwide marine market for high quality compressor fridge solutions. Webasto now offers these proven solutions especially to motorhome and caravan manufacturers of all nations. The combination of performance, size and fridge volume make the compressor fridge not only interesting for motorhome enthusiasts but also to caravan users.

Webasto's intention to provide sophisticated Isotherm compressor fridges is to offer solutions which haven't been seen by the RV market yet. Especially drawer fridges do offer a variety of advantages. Besides its posh look the fridge is easy accessible and ideally located directly below the kitchen work top.

It allows very easy storage and handling from the top without having to dig into the depth of shelves of conventional door type fridges. Also due to the product design, cold air won't just fall out of the fridge as it does with normal fridges – it will stay in the bottom drawer which saves additional energy.

Compressor fridges do also offer the possibility to change the product design completely which means further innovation possibilities for RV manufacturers.

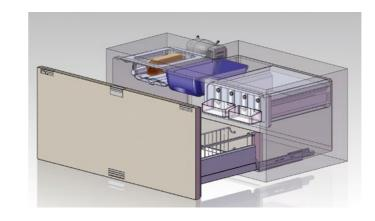
Product highlights

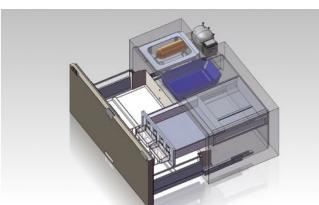
- Isotherm compressor fridge solutions offer several features not only to manufacturers.
- Use of the worldwide only compressor verified for the automotive industry: Secop
- Low noise level
- Maintenance free
- Impressive efficiency (A+/A++)
- Ventilation position of door
- Low weight
- Easy installation
- No grilles and ventilation outlet on the outer wall of the vehicle

Freedom in layout and design.

Some examples of freedom in layout and design

Since the compressor can be mounted separately, the fridge cabinet itself can have any form. Also the fridge can be placed anywhere since there is no need of grills or chimneys on the outside of the vehicle.





XL Freeze

- The door can be customized with a front panel chosen by the customer.
- The cabinets inside can be adjusted to the needs of the customer.
- The design of the drawer fridge offers an easy overview of the fridge's contents.





BI 16

- Vertical top loader in-build fridge has been developed for vans with limited space.
- In-built concept enables easily integration into overal vehicle design.

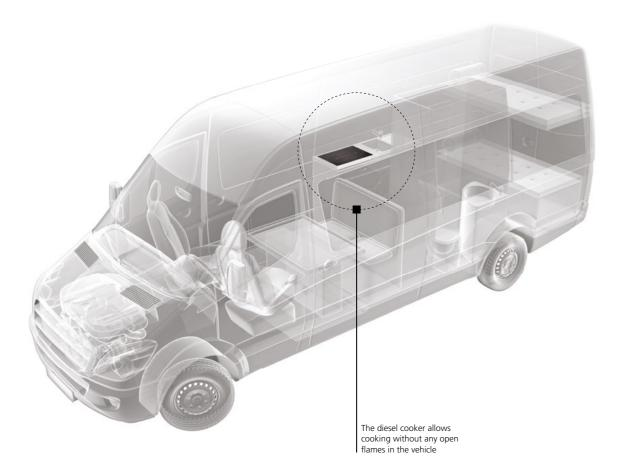


Comfort Products: Diesel Cooker

Application Concept	110
Advantages	111
Diesel Cooker X 100	112

Diesel Cooker

Application Concept



Diesel Cooker

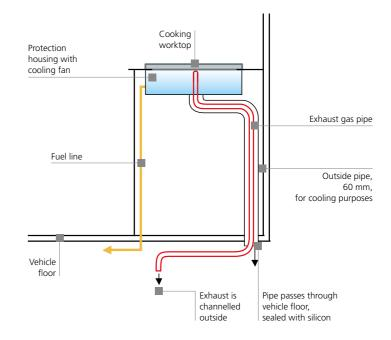
Advantages

The advantages of Webasto diesel cookers

- One-flame cooker with a diesel burner as heat source
- Key enabler of autonomous gas free camping
- Robust, high quality CERAN® cooking surface
- Easy to use and to clean
- Low current and fuel consumption
- Altitude function for optimal use in mountains
- Hot plate indication light
- Diesel-fueled, directly fed from the tank
- Easy installation thanks to compact size

How the diesel cooker works

The heat generated by the fuel combustion process is transferred to the glass ceramic panel, and the exhaust gases directed out of the vehicle through an exhaust gas pipe inside the cooling air pipe. The vapour content of the exhaust gases therefore do not give rise to greater humidity in the vehicle. The diesel cooker's heat output is continuously adjustable. In addition a cooling fan in the ventilation box ensures that the temperature does not reach a critical limit in the installation area. Hot air is drawn off through the cooling air pipe.



Please refer to our separate heating product catalog for our full range of accessories (see also page 9).

Diesel Cooker

Diesel Cooker X 100

Diesel Cooker X 100 - Freedom and autonomy

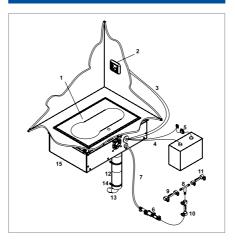
The Webasto Diesel Cooker X 100 is the perfect solution for independent travellers and individuals who intend to have only one fuel on board. The cooker is operated via a diesel burner which is sourced with fuel out of the vehicle's tank. Warm air, combustion and smells are fed directly outside. The robust, high quality CERAN® cooking field provides a wide cooking zone.

The left side is for cooking and the right side for heating up food as well as maintaining warmth. Thanks to its compact dimensions and flat design, the Webasto Diesel Cooker fits even into the smallest kitchen. Another advantage of the CERAN® cooking plate: It can be cleaned easily.

Product highlights

- Robust, high quality CERAN® cooking surface
- Easy to use and to clean
- Low current and fuel consumption
- Hot plate indication light
- Full functionality at high altitudes
- Silent operation

Scopes of delivery



Scopes of delivery

1. Diesel cooker X100

- 2. Control panel
- 3. Control panel cables
- 4. Power cables
- 5. Main fuse 15A
- 6. Fuel filter
- 7. Fuel hose
- 8. T-piece fuel connection
- 9. Fuel hose
- 10. Hose clamp
- 11. Hose clamp
- 12. Cooling air tube 13. Exhaust tube stainless steel
- 14. Exhaust clamp
- 15. Ventilation box

Order number

1

2

3

4

Diesel Cooker X 100

WA120000B

Mounting parts (optional)

Basic mounting parts are already included in the scope of delivery. If you need any special parts please refer to the mounting parts section.

Fuel extractor

The connection of the cooker to the fuel system depends on the vehicle. A basic fuel extractor is part of the delivery scope. If you need any additional parts, please refer to the fuel section for more information.

Accessories (optional)

For the extensions of your diesel cooking system you can find other installation and system components in the separate heating accessories catalog.

	Diesel Cooker X 100
Cooking power (kW)	0.9 – 1.9
Power consumption (A)	0.3 (max. at start-up approx. 8 A for 4 min.)
Fuels	Diesel DIN EN 590, Diesel B20 – B30 DIN EN 16709, Paraffinic fuel (HVO/GTL) DIN EN 15940
Fuel consumption (I/h)	0.09 – 0.18
Start-up time (min.)	~3
Rated voltage (V)	12
Dimension of CERAN® hot plate L x W x H (mm)	466 x 316 x 50
Dimension of protective casing L x W x H (mm)	565 x 366 x 172 (2 cm cooling air hose ring)
Weight (kg)	8 (hot plate) 1.5 (casing)

Webasto subsidiaries and representatives

Head Office

Webasto Thermo & Comfort SE

Friedrichshafener Straße 9 82205 Gilching Tel.: +49 89 85794-0 www.webasto.com

Argentina

FRIBA TECNOLOGÍA S.A.

Av. Pavón 4080/84 C1253AAY Buenos Aires Phone: +54 11 49242117 www.friba.com.ar

Australia

Webasto Thermo & Comfort

Australia Pty. Ltd.
423-427 The Boulevarde
NSW 2232 Kirrawee
Phone: +61 2 85364800
www.webasto.com.au

Austria

Webasto Fahrzeugtechnik G.m.b.H.

Jochen-Rindt-Straße 19 1230 Vienna

Phone: +43 1 6043780 www.webasto.at

Belarus

Falkat GmbH

Ul. Drozda 8 220004 Minsk

Phone: +375 17 2001894 www.falkat.com

Benelux

Webasto Thermo & Comfort Benelux B.V.

Constructieweg 47 8263 BC Kampen Phone: +31 38 3371137

www.webasto.nl

Brazil

ACA – Ar Condicionado Automotivo 661, R. Henrique Gonzaga de Souza

Neto Guatupê, São José dos Pinhais PR, 83060-460, Brasil Phone: +55 41 3098-8686

Bulgaria

Rhea MP GmbH

www.aca.ind.br

ul. Boris Iliev 17 1839 Sofia

Phone: +359 2 9420555 www.rheamp.com

Chile

Webasto Thermo & Comfort – LATAM

Hermanos Cabot 6707 - Dpt. 126 Las Condes – Santiago de Chile 7561255 – Chile Phone: +56 (9) 4683 1100

www.webasto.es

China

Webasto Thermo & Comfort Technology (Beijing) Co. Ltd.

A 2105, Building 2, Boya International Center No. 1 Lize Zhongyi Road Chaoyang District 100102 Beijing

Phone: +86 10 84782320 www.webasto.cn

www.wcbasto.cm

Czech Republic Webasto Thermo & Comfort Czech Republic s.r.o.

Na Strži 1373/35 14000 Praha 4

Phone: +420 241045450-7

www.webasto.cz

Denmark

Webasto Thermo & Comfort Denmark A/S

Islevdalvej 180 2610 Rødovre/Copenhagen Phone: +45 44522000 www.webasto.dk

Estonia

AS KG KNUTSSON

Saeveski 12 11214 Tallinn Phone: +372 6 519300 www.kgk.ee

Finland

Oy Kaha AB

Ansatie 2 01740 Vantaa

Phone: +358 9 61568379

www.kaha.fi

France

Webasto Thermo & Comfort France S.A.S.

PA Estuaire Sud Rue du Camp d'Aviation 44320 Saint Viaud Phone: +33 (0) 1 69 13 84 00 www.webasto-france.fr

Germany

Webasto Thermo & Comfort SE

Friedrichshafener Straße 9 82205 Gilching

Phone: +49 (0) 395 5592-229

www.webasto.de

Great Britain

Webasto Thermo & Comfort UK Ltd.

White Rose Way South Yorkshire Doncaster DN4 5JH

Phone: +44 (0) 1302 322232 www.webasto.co.uk

SYSTEMS S.A.

Greece

73rd, Agias Annis street 18233 Rentis

Phone: +30 210 3472105 www.systemssa.gr

Hungary

Webasto Thermo & Comfort Hungária Kft.

Szent László út 73 1135 Budapest Phone: +36 1 3502338

Iceland

Bilasmidurinn hf.

www.webasto.hu

Bíldshofda 16 110 Reykjavik

Phone: +354 5672330 www.bilasmidurinn.is

India

Webasto Roofsystems India Pvt. Ltd.

Ghat 838/1, Pune Nagar Highway District: Sanaswadi 412208 Pune Phone: +91 2137619902

www.webasto.com

Italy

Webasto Thermo & Comfort Italy S.r.L.

Via Efrem Nobili 2 40062 Molinella (BO) Phone: +39 051 6906 248 www.webasto.it

Japa

Webasto Thermo & Comfort Japan Co. Ltd.

3-19-5 Shin-Yokohama Kohoku-ku Kanagawa Prefecture 222-0033 Yokohama Phone: +81 45 4741761 www.webasto.co.jp

Kazakhstan

Webasto subsidiaries and representatives

Webasto Thermo & Comfort

Kazachstan LLP Alash High Road office No. 101, 22 010000 Astana city Phone: +7 383 3637115

Latvia

KG Knutsson SIA

www.webasto.ru

Gunara Astras iela 3 1084 Riga Phone: +371 67 807 870

Lithuania

UAB KG Knutsson

www.webasto.lv

Jocioniu g. 14 02300 Vilnius

Phone: +370 2758181

www.kgk.lt

Moldavia – via Webasto Romania Webasto Romania Trading S.R.L.

Sos Odai, nr.40 075100 Otopeni, Ilfov Phone: +40 21 2032751 www.webasto.ro

Mongolia – via Webasto China

Webasto Thermo & Comfort Technology (Beijing) Co. Ltd.

A 2105, Building 2, Boya International Center

No. 1 Lize Zhongyi Road

Chaoyang District

100102 Beijing

Phone: +86 10 84782320

Netherlands

www.webasto.cn

Webasto Thermo & Comfort Benelux B.V.

Constructieweg 47 8263 BC Kampen Phone: +31 38 3371137 www.webasto.nl

Norway

Webasto Thermo & Comfort Norway

Industriveien 34A 2072 Dal Phone: +47 61162000

www.webasto.no

Poland

Webasto Petemar Sp. z.o.o.

ul. Warszawska 205/219 05-092 Lomianki Phone: +48 22 7327320 www.webasto.pl

Romania

Webasto Romania Trading S.R.L.

Sos Odai, nr.40 075100 Otopeni, Ilfov Phone: +40 21 2032751 www.webasto.ro

Russia

Webasto Rus OOO

Ul. Gorki Kiovskie, vl. 13 141730 Lobnya Moscow Region Phone: +7 495 5796020 www.webasto.ru

Slovakia

Webasto Thermo & Comfort Slovakia s.r.o.

Galgovecká ulica 3 040 11 Košice Phone: +421 5 57871000 www.webasto.sk

Slovenia

Webasto Thermo & Comfort avtomobilska tehnika d.o.o.

Cesta v Gorice 34 1000 Ljubljana Phone: +386 1 2008712 www.webasto.si

Webasto subsidiaries and representatives

South Korea

Webasto Korea Inc.

Indeogwon IT Valley, 40 Imi-ro, Bldg. B, Suite 612 16006 Uiwang-si, Gyeonggi-do Phone: +82 31 80170241 www.webasto.kr

Spain

Webasto Thermo & Comfort Ibérica S.L.U.

C/Mar Tirreno 33 Polígono Industrial 28830 San Fernando de Henares (Madrid)

Phone: +34 91 626 86 11 www.webasto.es

Sweden

KG Knutsson AB

Hammarbacken 8 19181 Sollentuna. Stockholm Phone: +46 8 923000 www.kgk.se

Turkey

Webasto Thermo Comfort Iklimlendirme Sistemleri Ticaret Limited Sirketi

Manisa Organize Sanayi Boelgesi 4.

Ahmet Nazif Zorlu Bulvarı No: 8

45030 Manisa

Phone: +90 236 226 90 00 www.webasto.com.tr

USA

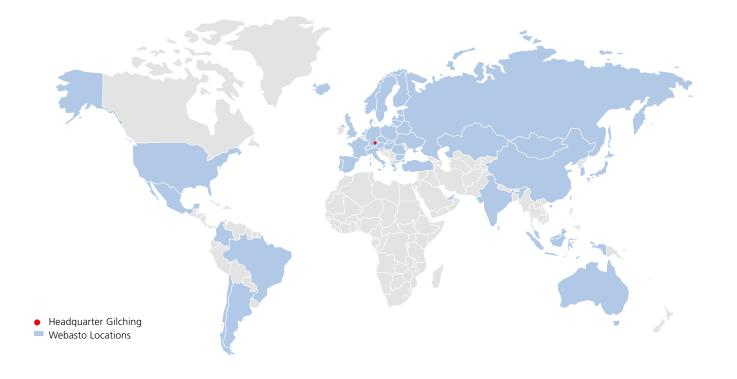
Webasto Thermo & Comfort

North America Inc. 15083 North Road FENTON MI 48430-1384 Phone: +1 810 593 5902 www.webasto.us

Ukraine

Thermo Projects Ukraine LLC

Nezalezhnosti boulevard, 20 07400, Brovary, Ukraine Phone: +38 (044) 503-31-76 www.webasto.com/ua



The Webasto Group is a global innovative systems partner to almost all automobile manufacturers and among the top 100 suppliers in this industry sector. The company's product portfolio comprises a broad range of roof and heating systems for every type of vehicle and all drive types as well as battery systems and charging solutions. Moreover, Webasto has a strong position in the aftermarket providing dealers and end customers with customized solutions and services relating to thermo management and electromobility. In 2019 the company generated sales of around 3.7 billion euros and had almost 14,000 employees at more than 50 locations (with over 30 of these being manufacturing plants). The headquarters of the company, founded in 1901, is located in Stockdorf near Munich (Germany).